# PERSONNEL COMMITTEE

17 JUNE 2013

WINCHESTER CITY COUNCIL STAFF ESTABLISHMENT - 2013/14

REPORT OF HEAD OF ORGANISATIONAL DEVELOPMENT

Contact Officer: Alison Gavin: Tel: 01962 848 233

Email: agavin@winchester.gov.uk

#### **RECENT REFERENCES:**

PER213 – 2012/2013 Winchester City Council Staff Establishment.

#### **EXECUTIVE SUMMARY:**

This is the annual report covering the staffing establishment of the City Council presented to the Personnel Committee for approval.

The current staff establishment is listed by team in Appendix 1 with a comparison to the previous three years. Appendix 2 gives a further breakdown of the staff establishment for each team and includes the number of part time and full time staff along with the number of temporary staff and headcount.

In addition to the staffing information, the report includes details of the pay-bill for each team. A further appendix provides a structure chart for each team.

The report also includes details of where established posts are fully or partly externally funded and the number of posts currently vacant or unfilled.

#### **RECOMMENDATIONS:**

That the full time equivalent staff establishment of Winchester City Council as set out in Appendix 2 of this report be agreed.

# PERSONNEL COMMITTEE

### 17 JUNE 2013

#### WINCHESTER CITY COUNCIL STAFF ESTABLISHMENT - 2013/14

# Report of Head of Organisational Development

### DETAIL:

### 1 Introduction

- 1.1 The purpose of this report is to inform the Committee of the establishment of the Council as at 1 April 2013 and to present the number of full time equivalent posts that this represents for approval in accordance with the Council's Constitution. An explanation of the use of full time equivalents is given in section 3 below.
- 1.2 Appendices 1, 2 and 3 are summary sheets showing full time equivalents figures for each team along with the number of full-time and part-time posts, temporary posts and headcount.
- 1.3 Appendix 4 gives details of the pay-bill for each of the teams.
- 1.4 Appendix 5 shows the current salary scales for the various grades shown in Appendix 6. Members may wish to note that this is updated annually in accordance with national agreements although the current effective pay settlement date is 1 April 2009 because there has not been any inflationary pay increase since that date.
- 1.5 Appendix 6 includes a structure chart for each team and shows details for all established posts including post title, grade and full time equivalent. Details are also given for any temporary posts such as those providing cover for maternity leave.

#### 2. Additional Information

- 2.1 The reporting lines and post titles are subject to change under the powers delegated to Directors and Heads of Teams. Some structures are in the process of change and the structure charts should be treated as a "snapshot" view at that time. Changes to the grades of posts are made in accordance with the approved job evaluation schemes.
- 2.2 The number of posts is similarly subject to the exercise of delegated powers provided that the number of "full time equivalents" does not increase and any changes can be made within existing budgetary provision. Increases to the number of full time equivalents are subject to approval by this Committee and approval by Cabinet if additional budgetary provision is required. The current staff establishment is shown as a separate table in Appendix 2. Changes to the structure of the Council can make it difficult to compare the current establishment figures with those from previous years.

## 3. Full time Equivalents

- 3.1 "Full time equivalents" are the number of 37 hour posts that a Team had available to them to fill. Part-time posts are converted to full time equivalents by calculating the total number of hours allocated to the posts as a proportion of 37.
- 3.2 The number of full time equivalents is a basic form of control on the establishment of the Council as it cannot be exceeded without the approval from this Committee. The current authorised establishment is 464.08fte and shown in detail in Appendix 2. However it needs to be viewed as an "allocation" to teams, an allocation that some teams do not use up to their approved limit. Because of this the number of posts actually filled in a team may be less than the number of full time equivalents available to each team. Directors can move the allocations between teams, subject to budget provision being available.
- 3.3 Appendix 2 also shows the total number of full time equivalents currently vacant with funding on the establishment as being 44.15fte. Within this figure there may be a number of vacancies which are at various stages of the recruitment process and may shortly be filled. Other vacant posts may be covered by agency staff due to a lack of success in the recruitment market. The Council currently has a contract with Manpower as the preferred agency linked to Hampshire County Council to ensure that we receive the best value for money for short term agency staff. A vacancy management process is in place requiring all vacancies to be reviewed so that resources are allocated in line with corporate priorities, and internal recruitment is utilising the 1team approach in preference to external wherever possible, to contribute to required savings. As part of the ongoing review, a number of posts which were held vacant have now been removed from the establishment to provide savings. A further 3.20fte relates to posts that are vacant or unfilled where there is no funding attached. An analysis of these posts is included in Appendix 2. Posts remain on the establishment with no funding attached to allow the relevant manager to recruit to the post if and when required without the need to receive prior Personnel Committee approval for an increase in the establishment, although appropriate funding would need to be secured before the recruitment process could commence.
- 3.4 In some teams the headcount figure is greater than the number of full time equivalents. This can only occur where there are part-time employees (e.g. two posts at 18.5 hours per week would equate to one full time equivalent), job shares (a job share is one full time equivalent) or temporary staff. Temporary staff are not included in the established FTE column in Appendix 2 but are shown separately under temporary FTE.
- 3.5 Whilst the use of full time equivalents exercises a measure of control over the total number of permanent employees, it does not control the financial aspect. The current form of control on this aspect is through the budgetary and financial monitoring processes. To be able to fill a post with a permanent employee, any Director acting under delegated powers would need to have both an unused full time equivalent allocation and also budget provision.

3.6 Within the summary shown in Appendix 2, information is also included for the current year showing actual headcount and vacant full time equivalents across teams. The actual headcount of 510 is the number of staff employed within across the Council and not the number of posts. This information forms the basis of some performance indicators and gives an indication of the actual number of staff undertaking the work in a team rather than the number of posts provided for that work. This figure does not include staff provided from outside agencies to support permanent staff.

# 4. Financial Establishment

- 4.1 Appendix 4 shows actual direct employee expenditure, including employer oncosts, for the years 2006/2007 to 2013/2014 to assist Members in monitoring the paybill and people resource allocations within the Council.
- 4.2 Previously this Committee has requested that detail be included of posts which were funded from external sources. The information has been split into those posts fully externally funded, those part funded externally and those for which funding is ring-fenced e.g. HRA posts. This has been summarised in the table shown in Appendix 3. These posts may be temporary or permanent.
- 4.3 In addition a number of posts are now operating to provide a shared service with neighbouring authorities. These are shown in Appendix 3.
- 5. Transparency of Data
- 5.1 The Government has pledged greater transparency across the public sector through the publishing of data to strengthen accountability to citizens. The Council now publishes on its website the salaries of senior officers for 2010/11 and 2011/12.

#### **OTHER CONSIDERATIONS:**

- 6. <u>SUSTAINABLE COMMUNITY STRATEGY & CHANGE PLANS (RELEVANCE TO)</u>:
- 6.1 The Council's establishment relates to the delivery of all services and monitoring that establishment relates to the effective use of resources.
- 7. RESOURCE IMPLICATIONS:
- 7.1 The report recommends approval of the current allocation of staffing resources within the Council.

# **BACKGROUND DOCUMENTS:**

Establishment records held in the Organisation Development Team.

# APPENDICES:

Appendix 1 Summary sheet showing the number of posts and full time

equivalents figures for each team for each of the years 2010 to

2013.

Appendix 2 Summary sheet showing the number of posts and full time

equivalents figures for each team, including the authorised

establishment for 2013/14.

Appendix 3 Summary sheet showing the funding arrangements for all

established and temporary posts

Appendix 4 Actual Salary Costs for financial years from 2006/07 to 2012/13

and budget 2013/14.

Appendix 5 Current salary scales for various grades shown

Appendix 6 Establishment charts for all Teams.

# <u>Previous Years Establishment Summaries</u> (not including temporary posts)

	2010	2011	2012
	FTE	FTE	FTE
CMT & Assistant Directors	11.00	9.81	8.00
Governance			
Democratic Services	9.51	9.81	9.81
Estates	24.41	27.90	30.97
Financial Services	20.07	20.57	18.54
IM&T	8.61	10.11	12.61
Legal Services	20.57	18.37	16.80
Revenues	43.48	42.14	40.68
Operations			
Access and Infrastructure	40.75	36.74	44.70
Building Control	11.49	10.49	11.49
Community Safety	2.00	7.00	7.00
Economic Development & Arts	1.00	2.00	3.00
Environment	10.86	8.00	0.00
Environmental Protection	8.61	8.61	14.11
Health & Community Wellbeing	2.93	2.43	2.00
Health Protection	7.22	7.22	7.22
Historic Environment	4.50	4.50	4.50
Housing Services	99.58	97.46	108.13
Joint Waste Client Team	0.00	0.00	5.00
Landscape Services	9.50	8.50	8.00
Museums	13.78	9.49	9.49
Planning Management	42.35	40.84	38.45
Sport & Physical Activity	4.00	3.00	3.00
Strategic Planning	7.22	5.72	5.72
Tourism	7.54	6.92	6.92
Transformation			
Corporate Communications	7.28	5.81	9.31
Customer Service Centre	24.73	24.63	22.85
Improvement, Performance & Scrutiny	5.00	0.00	0.00
Organisational Development	9.65	9.65	9.90
Policy Team	0.00	2.00	2.00
Project Office	3.00	3.00	3.00
New Homes Delivery Team	21.91	18.31	4.78
TOTAL	482.55	461.03	467.98

	2013
	FTE
CMT & Assistant Directors	10.47
Chief Executives	
Democratic Services	9.57
Health & Community Wellbeing	2.00
New Homes Delivery	6.78
Major Projects	4.00
Transformation	
Organisational Development	10.29
Policy	3.00
Communications	9.31
Operations	
Business Management	38.78
Estates	32.54
Legal Services	10.41
Finance	
Financial Services	19.72
IMT	11.61
Revenues & Benefits	40.00
Economy & Communities	
Economy & Arts	3.00
Museums	9.65
Sport & Physical Activity	2.61
Tourism	6.92
Neighbourhoods & Environment	
Community Safety & Neighbourhood Services	7.00
Environmental Health	19.33
Environment Contract - Joint Waste Client	2.61
Landscape & Open Spaces	8.00
Licensing	4.00
Parking & CCTV	26.54
Streetcare & Drainage	8.80
Built Environment	
Building Control	8.99
Development Management	27.77
Historic Environment	4.50
Strategic Planning	5.22
Traffic, Transport & Engineering	6.36
Housing Services	
Housing Management & Allocations	9.27
Housing Options & Support	42.78
Tenancy Services	31.25
Contracts & Property Services	21.00
TOTAL	464.08

# Winchester City Council Staff Establishment 2013/14 Summary

\* Where posts are identified as vacant there may be current recruitment activity to fill the vacancy.

* Where posts are identified as vaca	ant there may be c	urrent recruiti	nent activity to	Till the vacancy	/.					
						TOTAL	TOTAL	Normale an Dant		O
	T0741					TOTAL		Number Part		Current
	TOTAL	FTE in			Temporary	Number	Number Full	Time Posts		Headcount
	ESTABLISHED	post (exc.		Unfilled FTE	Contract	Posts (exc	Time Posts	(exc	Number of	(inc
	FTE (exc. Temp	Temp	Vacant FTE	(Unfunded)	FTE	temporary	(exc	temporary	Temporary	temporary
Department	posts) *	posts)	(Funded)	see note below	see note below	posts)	temporary	posts)	Posts	posts)
CMT & Assistant Directors	10.47	10.47				11	10	1		11
Chief Executives										
Democratic Services	9.57	8.38	1.19		2.00	10		2	2	11
Health & Community Wellbeing	2.00	1.59	0.41			3	1	2		2
New Homes Delivery	6.78	6.78			1.00	8		2	1	8
Major Projects	4.00	4.00				4	4			4
Transformation										
Organisational Development	10.29	9.18	1.11		1.32	12	7	5	2	13
Policy	3.00	2.81	0.19		2.00	3			2	5
Communications	9.31	8.26	0.58	0.47	2.00	10	8	2	2	10
Operations										
Business Management	38.78	35.21	2.93	0.64	3.00	45		12	3	44
Estates	32.54	22.81	9.73		3.49	38		11	4	28
Legal Services	10.41	8.77	1.64		2.00	13	6	7	2	11
Finance										
Financial Services	19.72	14.45	5.27		3.18	23		7	4	21
IMT	11.61	11.61				12	11	1		12
Revenues & Benefits	40.00	38.54	1.46		2.00	44	33	11	2	42
<b>Economy &amp; Communities</b>										
Economy & Arts	3.00	1.92	1.08		3.42	3			4	5
Museums	9.65	8.88	0.77		1.57	15		10	2	15
Sport & Physical Activity	2.61	2.61			1.57	3	2	1	2	5
Tourism	6.92	6.77	0.15		2.12	11	4	7	4	13
Neighbourhoods & Environment										
Comm Safety & Neigh'd Services	7.00	7.00				7	7			7
Environmental Health	19.33	18.14	1.19			21	17	4		20
Environment Contract	2.61	2.00	0.61			3	2	1		2
Landscape & Open Spaces	8.00	7.73	0.27			10	6	4		10
Licensing	4.00	4.00				4	4			4

									7,000	FIUIX Z
Department	TOTAL ESTABLISHED FTE (exc. Temp posts)	FTE in post (exc. Temp posts)	Vacant FTE (Funded)	Unfilled FTE (Unfunded) see note below	Temporary Contract FTE see note below	TOTAL Number Posts (exc temporary posts)	TOTAL Number Full Time Posts (exc temporary	Number Part Time Posts (exc temporary posts)	Number of Temporary Posts	Current Headcount (inc temporary)
Parking	26.54	24.63		See Hote Below	See Hote below	<b>90313)</b>			1 0313	29
Streetcare & Drainage	8.80				1.00				1	10
Built Environment	0.00									. •
Building Control	8.99	8.49		0.50		10	8	2		9
Development Management	27.77	26.74	0.96		2.00	32	24	8	2	32
Historic Environment	4.50	4.31	0.19			5	3	2		5
Strategic Planning	5.22	5.00	0.22			6	4	2		6
Traffic, Transport & Engineering	6.36	5.36		1.00	1.00	7	5	2		7
Housing Services										
Housing Mgt & Rents	9.27	8.27	1.00			10	7	3		9
Housing Options & Support	42.78	37.56	4.69	0.53	2.54	51	29	22	3	48
Tenancy Services	31.25	28.59	2.66			33	26	7	1	30
Contracts & Property Services	21.00	18.68	2.32		3.00	21	21		3	22
TOTAL	464.08	416.73	44.15	3.20	40.21	530	380	150	46	510

<sup>\*</sup>Note - The total number of established FTE excludes shared service posts where they are not on the WCC payroll
A number of temporary contract FTE are filling vacant posts

# **Details of Unfilled & Unfunded Posts**

Team	Post	Post No.	Scale	FTE
Building Control	Building Control Administrator	331	3	0.50
Business Management	Business Support Officer	29	3	0.26
Business Management	Solutions Team Manager	527	4	0.38
Communications	Clerical Assistant	2	2	0.47
Housing Services	Housing Needs Support Officer	308	3	0.53
Development Management	Principal Planning Officer (job share)	419	6	0.07
Traffic Transport & Engineering	Engineer	799	6	1.00
TOTAL FTE				3.20

# **Details of Apprentice Posts**

Team	Post	Post No.	Scale	FTE
Business Management	Customer Service Apprentice	1027	Personal Grade	1.00
Business Management	Customer Service Apprentice	1116	Personal Grade	1.00
Business Management	Business Support Apprentice	1136	Personal Grade	1.00
Democratic Services	Apprentice	1131	Personal Grade	1.00
Economy & Arts	Economy & Arts Apprentice	1130	Personal Grade	1.00
Estates	Café Apprentice	1089	Personal Grade	1.00
Finance	Apprentice	1123	Personal Grade	1.00
Housing Services	Apprentice Surveyor	1122	Personal Grade	1.00
Housing Services	Apprentice Surveyor	1132	Personal Grade	1.00
Organisational Development	HR Apprentice	1128	Personal Grade	1.00
Revenues	Systems Apprentice	1118	Personal Grade	1.00
Traffic, Transport & Enginnering	Apprentice	1099	Personal Grade	1.00
TOTAL FTE				12.00

9

# Details of National Graduate Development Programme Posts

Team	Post	Post No.	Scale	FTE
Policy	National Management Trainee	1138	4	1.00
Policy	National Management Trainee	1127	4	1.00

TOTAL FTE 2.00

# **Details of Temporary Posts**

Team	Post	Post No.	Scale	FTE	<b>End Date</b>
Communications	Head of Corporate Communications	1153	7	1.00	21/11/2013
Communications	Corporate Communications Administrator	1189	3	1.00	14/04/2014
Democratic Services	Democratic Services Officer	1190	4	1.00	31/11/2014
Economic Development & Arts	LEADER Programme Manager	884	5	1.00	31/12/2013
Economic Development & Arts	LEADER Programme Officer	907	4	0.61	01/12/2013
Economic Development & Arts	Market Towns' Development Officer	1176	4	0.81	31/05/2014
Estates	Energy Manager	1020	4	0.49	26/04/2012
Estates	Sales Support Officer	1192	3	1.00	13/03/2014
Estates	Guildhall & Conference Manager	1148	6	1.00	31/07/2013
Finance	Exchequer Assistant	1125	3	1.00	31/07/2013
Finance	Accounts Payable Officer	571	3	0.68	31/08/2013
Finance	Principal Housing Assistant	1097	9	0.50	08/08/2013

# **Details of Temporary Posts**

Team	Post	Post No.	Scale	FTE	End Date
Housing Services	Property Surveyor	1188	5	1.00	30/06/2013
Housing Services	Housing Options Support Officer	1081	4	1.00	30/04/2015
Housing Services	Specialist Advisor Support Officer	1083	3	1.00	10/05/2014
Housing Services	Speciaist Support Officer	1095	4	0.54	30/04/2015
Legal Services	Trainee Solicitor	1018	4	1.00	01/06/2013
Legal Services	Solicitor	1141	6	1.00	01/06/2013
Museums	Finds Liaison Officer	397	4	1.00	31/03/2015
Museums	Visitor Assistant	1195	2	0.57	08/08/2013
New Homes Delivery	Project Manager	1179	5	1.00	30/04/2015
Organisational Development	HR Assistant - Training	1157	3	0.32	30/06/2013
Planning Management	Planning Officer	1137	4	1.00	02/09/2013
Planning Management	West of Waterlooville Implementation	833	5	1.00	03/06/2013
Revenues	Taxation Officer	762	4	1.00	31/05/2014
Sport & Physical Activity	Active Lifestyles Officer	843	4	1.00	30/06/2015
Sport & Physical Activity	Multi Sport Activator	1114	3	0.57	31/12/2013
Streetcare & Drainage	Labourer	1149	TUPE Grade	1.00	11/11/2013
Tourism	Summer Season Information Assistant	1173	2	0.54	30/09/2013
Tourism	Summer Season Information Assistant	1174	2	0.54	30/09/2013
Tourism	Tourism Support Officer	1150	3	0.43	04/11/2013
Tourism	Publications Project Officer	1146	4	0.61	24/09/2013

10

TOTAL FTE 26.21

Total Number of Temporary Posts	46
Total Number of Full-Time Posts	33
Total Number of Part-Time Posts	13

# Winchester City Council Staff Establishment 2013/14 - Summary

				FUNDING					
				FUNDING					
Department	TOTAL ESTABLISHED FTE (exc. Temp posts)	TEMPORARY CONTRACT FTE	TOTAL FTE	Fully Funded (General Fund)	Fully Externally Funded	Part Externally Funded	Shared Service	Housing Revenue Account funded (ring fenced)	Housing Revenue Account-Grant Funded (ring fenced)
CMT & Assistant Directors	10.47		10.47	9.47	1 dilaca	Tunaca	Charca del vide	1.00	ichiccay
Chief Executives	10.47		10.47	0.11				1.00	
Democratic Services	9.57	2.00	11.57	11.57					
Health & Community Wellbeing	2.00		2.00						
New Homes Delivery	6.78	1.00	7.78	6.40	0.38	1.00			
Major Projects	4.00		4.00						
Transformation									
Organisational Development	10.29	1.32	11.61	9.80			1.81		
Policy	3.00	2.00	5.00	5.00					
Communications	9.31	2.00	11.31	11.31					
Operations									
Business Management	38.78	3.00	41.78	36.78		1.00	4.00		
Estates	32.54	3.49	36.03	36.03					
Legal Services	10.41	2.00	12.41	12.41					
Finance									
Financial Services	19.72	3.18	22.90						
IMT	11.61		11.61	0.00			11.61		
Revenues & Benefits	40.00	2.00	42.00	38.19			3.81		
Economy & Communities									
Economy & Arts	3.00	3.42	6.42	3.01	2.61				
Museums	9.65	1.57	11.22	9.22					
Sport & Physical Activity	2.61	1.57	4.18	2.18	1.00	1.00			
Tourism	6.92	2.12	9.04	9.04					
Neighbourhoods & Environment									
Comm Safety & Neigh'd Services	7.00		7.00	7.00					
Environmental Health	19.33		19.33	19.33					
Environment Contract	2.61		2.61	0.00			2.61		
Landscape & Open Spaces	8.00		8.00	7.00					
Licensing	4.00		4.00	4.00					
Parking	26.54		26.54	26.54					
Streetcare & Drainage	8.80	1.00	9.80	9.80					

					FUNDING				
								Housing	Housing
								Revenue	Revenue
	TOTAL FTE							Account	Account-Grant
	(exc. Temp	TEMPORARY		Fully Funded	Fully Externally	Part Externally		funded (ring	Funded (ring
Department	posts)	FTE	TOTAL FTE	(General Fund)	Funded	Funded	Shared Service	fenced)	fenced)
Built Environment									
Building Control	8.99		8.99	8.99					
Development Management	27.77	2.00	29.77	26.47	3.30				
Historic Environment	4.50		4.50	4.50					
Strategic Planning	5.22		5.22	5.22					
Traffic, Transport & Engineering	6.36	1.00	7.36	5.56	1.80				
Housing Services									
Housing Mgt & Rents	9.27		9.27	0.00				9.27	
Housing Options & Support	42.78	2.54	45.32	8.13	4.00			6.08	27.11
Tenancy Services	31.25		31.25	5.32				25.93	
Contracts & Property Services	21.00	3.00	24.00	0.00				24.00	
TOTAL	464.08	40.21	504.29	367.17	15.09	4.80	23.84	66.28	27.11

12

# Shared Services (S/S) - on WCC establishment & payroll unless noted otherwise

Team	Post	Post No.	Scale	FTE	WCC share
Revenues - S/S Test Valley	Head of Revenues	569	9	1.00	50%
	Benefit fraud investigation officer	596	5	1.00	50%
	Benefit fraud investigation/visiting officer	601	4	1.00	50%
	Benefit fraud investigation/visiting officer	926	8	0.81	50%
IMT - S/S Test Valley	Shared Head of IMT - on Test Valley payroll / not on WCC establishment	1001	Non WCC	-	50%
	Configuration Officer - S/S Desk	534	4	1.00	50%
	Service Desk Analyst - S/S Desk	1000	4	1.00	50%
	Business Analyst and Project Manager	562	5	1.00	50%
	Address Technician	563	3	0.61	50%
	GIS Officer	564	6	1.00	50%
	I M & T Client Officer	565	6	1.00	50%
	IT Systems Developer & Software Engineer	566	6	1.00	50%
	Applications Support Officer	649	5	1.00	50%
	Infrastructure Officer	982	5	1.00	50%
	Senior Infrastructure Officer	983	7	1.00	50%
	Senior Infrastructure Officer	984	7	1.00	50%
	Business Development Manager	986	8	1.00	50%

Shared Services (S/S) - on WCC establishment & payroll unless noted otherwis	Shared Services (	S/S) - on WC	C establishment &	payroll unles	s noted otherwise
--	-------------------	--------------	-------------------	---------------	-------------------

Team	Post	Post No.	Scale	FTE	WCC share
Joint Waste Client Team - S/S EHDC	Support Officer	150	3	1.00	50%
	Contracts Monitoring Officer	995	4	1.00	50%
	Contracts Monitoring Officer	168	4	0.61	50%
CSC Joint Working - S/S EHDC	Customer Service Advisor	523	3	1.00	50%
_	Apprentice	1027	Personal Grade	1.00	50%
	Apprentice	1028	Personal Grade	1.00	50%
	Customer Service Advisor	1039	3	1.00	50%
Organisational Development - S/S EB	CTraining & Development Manager	631	6	0.81	62%
	Organisational Development Co-ordinator	637	4	1.00	20%
TOTAL 575			_		ı
TOTAL FTE				23.84	

#### External Funding - 100% unless noted otherwise

Team	Post	Contributor	Post No.	Scale	FTE
Traffic, Transport & Engineering	Traffic Management FTE	HCC Highways Agency	452/455/756	5/6	1.80
Sport & Physical Activity	Active Lifestyles Officer - 50%	DC Leisure & HRA	843	4	1.00
	Multisport Activator	Rounders England	1114	3	1.00
New Homes Delivery Team	Strategic Housing Officer	HARAH EHDC	1030	Sp. Pt 49	0.38
	Community Planning Manager - 40%	Test Valley	134	3	1.00
Housing Services	Specialist Advisor Homelessness	Homelessness Prevention Fund	987	9	1.00
	Specialist Advisor Homelessness Support Officer	Homelessness Prevention Fund	1159	4	1.00
	Housing Options Support Officer	Homelessness Prevention Fund	1081	4	1.00
	Homelessness Support Officer	Homelessness Prevention Fund	1083	3	1.00
Landscape & Open Spaces	Open Spaces Project Officer	Open Spaces Fund	432	5	1.00
Customer Services - Business Supp	ort Business Support Manager - 50%	Open Spaces Fund	845	3	1.00
Museums	Finds Liaison Officer	British Museums	397	4	1.00
	Curator of Education - 40%	HCC Museums	349	5	1.00

19.89

# External Funding - 100% unless noted otherwise

TOTAL FTE

Team	Post	Contributor	Post No.	Scale	FTE
Economy & Arts	LEADER Programme Manager - to 31st December 201	3 LEADER	884	5	1.00
	LEADER Programme Officer - to 31st December 2013	LEADER	907	4	0.61
	LEADER Apprentice	LEADER	1130	Apprentice	1.00
	Market Town Development Officer - 63%	DCLG & Parish Councils x 3	1176	4	0.80
Development Management	West of Waterlooville Implementation Officer	Developr S106 Contributions	833	5	1.00
	Development Control - 2fte + 0.3fte Administration	HCC Highways Agency	451/454	6	2.30

14

#### Provisional

		Provisional		
	2011/12	2012/13	2013/14	
	Actual	Actual	Original Budget	
Team	£	£	£	
Traffic, Transport & Engineering	355,874	363,455	283,845	pre 13/14 was Access & Infrastructure
Parking	705,575	728,139	819,682	pre 13/14 was Access & Infrastructure
Streetcare	118,790	251,938	240,747	pre 13/14 was Access & Infrastructure
Building Control	461,180	477,138	425,162	13/14 staff transferred to Business Support Team
Corporate Management Team	373,096	378,216	380,613	
Assistant Directors	302,017	181,259	292,795	
Community Safety & Neighbourhood Services	219,143	191,889	224,126	
Health & Community Wellbeing	94,264	90,594	99,497	
Communications	176,666	257,869	252,954	
Customer Service Centre	539,950	492,167	521,482	
				pre 13/14 fte in Building Control, Environmental Health, Landscape
Business Support		0	397,639	& Open Spaces, Legal & Development Management
Democratic Services	436,518	492,581	504,308	
Tourism	189,990	188,871	228,369	
Economy and Arts	80,319	161,269	147,145	
Environment Contract	202,225	78,730	54,241	
Environmental Health	625,987	651,444	641,824	13/14 staff transferred to Business Support Team
Estates	915,966	944,216	1,002,801	
Financial Services	745,475	749,310	831,264	13/14 includes Capital Accountant
Historic Environment	166,854	161,796	195,483	
Organisational Development	352,545	331,580	394,964	
IMT	483,292	452,111	450,861	
Major Projects	103,931	116,798	182,716	
Landscape & Open Spaces	267,936	325,525	287,415	13/14 staff transferred to Business Support Team
Legal Services	559,960	564,771	418,767	13/14 staff transferred to Business Support Team
Licensing		0	118,800	pre 13/14 included in Legal Services
Museums	312,886	308,935	304,387	
Policy	71,626	108,020	139,923	13/14 includes 2 x Graduates full year
Development Management	1,321,358	1,307,355	1,056,149	13/14 staff transferred to Business Support Team
Revenues	1,290,037	1,299,609	1,269,298	
Sport & Physical Activity	145,345	166,385	135,574	
New Homes Delivery Team	101,629	303,084	315,109	
Housing Services General Fund	655,782	535,432	569,806	
Strategic Planning	206,581	212,319	211,188	
HRA	3,055,342	2,955,565	3,091,982	
Total	15,638,138	15,828,370	16,490,916	
Employers Pension Contributions:				
IAS19 Adjustment - note 1.	- 479,999	- 220,000		
Past Service Costs - note 2.	678,600	678,600	678,600	Included within Team's until 2011/12
Total on an IAS19 basis	15,836,739	16,286,970	17,169,516	

Note 1. - The IAS 19 adjustment is an accounting entry which removes the cost of contributions payable to the pension fund in year; and replaces them with an actuarial estimate of the true economic cost of employing people in the financial year (earning years of service that will eventually entitle them to the receipt of a lump sum and pension when they retire).

Note 2. - Past Servce Costs reflects new arrangements from 2011/12 whereby the past service element of the employer's pension contribution is now a fixed monthly cost rather than a percentage of salary, and is therefore no longer charged directly.

#### Provisional

		Provisional		
	2011/12	2012/13	2013/14	
	Actual	Actual	Original Budget	
Team	£	£	£	
Traffic, Transport & Engineering	355,874	363,455	283,845	pre 13/14 was Access & Infrastructure
Parking	705,575	728,139	819,682	pre 13/14 was Access & Infrastructure
Streetcare	118,790	251,938	240,747	pre 13/14 was Access & Infrastructure
Building Control	461,180	477,138	425,162	13/14 staff transferred to Business Support Team
Corporate Management Team	373,096	378,216	380,613	
Assistant Directors	302,017	181,259	292,795	
Community Safety & Neighbourhood Services	219,143	191,889	224,126	
Health & Community Wellbeing	94,264	90,594	99,497	
Communications	176,666	257,869	252,954	
Customer Service Centre	539,950	492,167	521,482	
				pre 13/14 fte in Building Control, Environmental Health, Landscape
Business Support		0	397,639	& Open Spaces, Legal & Development Management
Democratic Services	436,518	492,581	504,308	
Tourism	189,990	188,871	228,369	
Economy and Arts	80,319	161,269	147,145	
Environment Contract	202,225	78,730	54,241	
Environmental Health	625,987	651,444	641,824	13/14 staff transferred to Business Support Team
Estates	915,966	944,216	1,002,801	
Financial Services	745,475	749,310	831,264	13/14 includes Capital Accountant
Historic Environment	166,854	161,796	195,483	
Organisational Development	352,545	331,580	394,964	
IMT	483,292	452,111	450,861	
Major Projects	103,931	116,798	182,716	
Landscape & Open Spaces	267,936	325,525	287,415	13/14 staff transferred to Business Support Team
Legal Services	559,960	564,771	418,767	13/14 staff transferred to Business Support Team
Licensing		0	118,800	pre 13/14 included in Legal Services
Museums	312,886	308,935	304,387	
Policy	71,626	108,020	139,923	13/14 includes 2 x Graduates full year
Development Management	1,321,358	1,307,355	1,056,149	13/14 staff transferred to Business Support Team
Revenues	1,290,037	1,299,609	1,269,298	
Sport & Physical Activity	145,345	166,385	135,574	
New Homes Delivery Team	101,629	303,084	315,109	
Housing Services General Fund	655,782	535,432	569,806	
Strategic Planning	206,581	212,319	211,188	
HRA	3,055,342	2,955,565	3,091,982	
Total	15,638,138	15,828,370	16,490,916	
Employers Pension Contributions:				
IAS19 Adjustment - note 1.	- 479,999	- 220,000		
Past Service Costs - note 2.	678,600	678,600	678,600	Included within Team's until 2011/12
Total on an IAS19 basis	15,836,739	16,286,970	17,169,516	

Note 1. - The IAS 19 adjustment is an accounting entry which removes the cost of contributions payable to the pension fund in year; and replaces them with an actuarial estimate of the true economic cost of employing people in the financial year (earning years of service that will eventually entitle them to the receipt of a lump sum and pension when they retire).

Note 2. - Past Servce Costs reflects new arrangements from 2011/12 whereby the past service element of the employer's pension contribution is now a fixed monthly cost rather than a percentage of salary, and is therefore no longer charged directly.

Scale   4	ο.		Hour		Month	no e	01/0	<del>c.</del> 17	Hour	Vonth	01/04/2009		Hour		Month	01/04/2008		
5         12,160         1,013,33         6,3202         12,312         1,026,00         6,3992         39         32,475         2,706,25         16,8789         32,800         2,733           6         12,369         1,052,42         6,5639         12,787         1,065,58         6,6460         41         34,027         2,850,58         17,7791         34,649         2,879           8         13,027         1,085,58         6,7708         13,199         1,099,09         6,8550         42         35,079         2,293,23         35,430         2,985           9         13,421         1,118,42         6,9766         13,589         1,132,42         7,0629         43         3,5953         2,996,00         18,6866         36,313         30,026         30,026         31,002         11         14,587         1,215,58         7,8816         14,733         1,227,75         7,6875         45         3,7665         3,138,75         19,5764         38,042         3,170           10         13,027         1,085,58         6,7708         13,169         1,099,00         6,6460         Scale 7         44         5,7665         3,188,75         19,5764         38,042         3,170           5cale 2 <t< th=""><th>Ů</th><th></th><th></th><th></th><th></th><th></th><th>01/0</th><th></th><th></th><th></th><th>01/04/2009</th><th></th><th></th><th></th><th></th><th></th><th></th><th></th></t<>	Ů						01/0				01/04/2009							
6 12,34 1,027,83 6,4106 12,489 1,040,75 6,4912 40 33,286 2,777,33 17,3222 33,661 2,805,   7 12,629 1,065,58 6,7708 13,189 1,099,08 6,8550 42 35,079 2,923,25 18,2323 35,430 2,952,   9 13,421 1,118,42 6,9756 13,189 1,099,08 6,8550 42 33,50,79 2,923,25 18,2323 35,430 2,952,   10 13,703 1,141,92 7,1221 13,874 1,156,17 7,2110 44 36,838 3,069,83 19,1466 37,206 3,100,   11 14,587 1,215,58 7,5816 14,733 1,227,75 7,6575 45 37,665 3,138,75 19,5764 38,042 3,170,   Scale 2 7 12,629 1,052,42 6,5639 12,787 1,065,58 6,6460 Scale 7 44 36,838 3,069,83 19,1466 37,206 3,100,   8 13,027 1,085,58 6,7708 13,189 1,099,08 6,8550 45 37,665 3,138,75 19,5764 38,042 3,170,   9 13,421 1,118,42 6,9756 13,889 1,132,42 7,0629 46 38,577 6,655 3,138,75 19,5764 38,042 3,170,   11 14,687 1,215,58 7,5816 14,733 1,227,75 7,6675 48 40,338 3,069,83 19,1466 37,206 3,100,   11 14,687 1,215,58 7,5816 14,733 1,227,75 7,6675 48 40,338 3,069,83 19,1466 37,206 3,100,   11 14,687 1,215,58 7,5816 14,733 1,227,75 7,6675 48 40,338 3,361,50 2,9667 49,961 4,141,141,141,141,141,141,141,141,141,																		Scale 1
7         12,629         1,056,58         6,6639         12,787         1,065,58         6,6400         41         34,207         2,850,58         17,7791         34,942         2,879           8         13,027         1,085,58         6,7708         13,889         1,090,90         8,6850         42         35,079         2,923,25         18,2233         35,430         2,955           9         13,421         1,114,142         6,9756         13,589         1,106,17         7,2110         44         36,838         3,089,83         19,1466         37,206         3,100           11         1,4587         1,1552         6,5639         12,787         1,065,58         6,6460         Scale 7         44         36,838         3,089,83         19,1466         37,006         3,100           8         13,027         1,065,58         6,6760         13,889         1,090,90         6,8550         45         37,665         3,188,75         19,1466         37,008         3,100           9         13,421         1,114,92         7,1221         13,889         1,090,90         6,8550         45         37,665         3,1446         3,1446           10         13,703         1,144         1,1544																		
8         13,027         1,085.58         6,7708         13,189         1,199.09         6,8550         42         3,50.79         2,923.55         18,2323         35,430         2,952           9         13,421         1,1184         6,9756         13,874         1,156.17         7,2110         44         35,683         3,089.33         19,1466         37,006         31,00           11         14,587         1,215,58         7,5816         14,733         1,227.75         7,6575         45         37,665         3,138.75         19,5764         38,042         3,100           8         13,027         1,065.242         6,6639         12,787         1,065.58         6,6460         Scale 7         44         36,838         3,069.83         19,1466         37,006         3,100           8         13,027         1,065.58         6,7708         13,189         1,13242         7,029         45         37,665         3,138.75         19,5764         38,042         3,170           9         13,421         1,11842         7,1921         13,874         1,156.17         7,2121         13,874         1,156.17         7,2121         14,242         3,629.34         3,485.33         3,20,983         3,214.88																		
9 13,421 1,118,42 6,9756 13,589 1,132,42 7,0629 43 35,953 2,996,08 18,6866 37,206 3,100 11 14,687 1,215,58 7,5816 14,733 1,227,75 7,6575 45 37,665 3,138,75 19,5764 38,042 3,170 11 14,687 1,215,58 7,5816 14,733 1,227,75 7,6575 45 37,665 3,138,75 19,5764 38,042 3,170 11 14,687 1,085,58 6,7708 13,189 1,099,08 6,8550 45 37,665 3,138,75 19,5764 38,042 3,170 19 13,421 1,118,42 6,9756 13,589 1,132,42 7,0629 46 38,675 3,214,58 20,0494 38,961 3,246 10 13,703 1,141,92 7,122 13,874 1,156,17 7,210 46 38,675 3,214,58 20,0494 38,961 3,246 10 13,703 1,141,92 7,7396 13,574 1,156,17 7,210 47 39,460 3,288,33 20,5094 38,855 3,321 11 14,687 1,249,52 7,7396 15,039 1,227,75 7,6575 48 40,338 3,361,50 20,9657 40,741 3,395 12 14,889 1,274,25 7,9475 15,444 1,287.00 8,0270 50 42,250 3,520,83 21,9595 42,673 3,556 14 15,570 1,297,50 8,0925 15,725 1,310,42 8,1731 5cale 8 49 41,204 3,433,67 2,14158 41,616 3,468 15 15,885 1,324,58 8,2614 16,054 13,3783 8,3441 15,570 1,297,50 8,0925 15,725 1,310,42 8,1731 5cale 8 49 41,204 3,433,67 2,14158 41,616 3,468 15 15,885 1,336,55 8,6606 16,6378 1,336,55 8,6606 16,6378 1,386,58 8,6606 16,6378 1,337,80 8,3441 17,616 1,4592 8,8311 17,161 1,40,008 8,9194 17,104																,	•	
10																	8	
Scale 2   7																,	•	
Scale 2         7         12,629         1,052,42         6,5639         12,787         1,065,58         6,6460         Scale 7         44         36,838         3,069,83         19,1466         37,206         3,100           8         13,027         1,085,58         6,7708         13,189         1,099,08         6,8550         45         37,665         3,138,75         19,5764         38,042         3,170           9         13,421         1,118,42         6,9756         13,589         1,156,17         7,2110         47         39,460         3,286,33         20,0494         38,961         3,246           10         13,703         1,414,92         7,1221         13,874         1,156,17         7,2110         47         39,460         3,288,33         20,0944         38,961         3,246           12         14,891         1,274,25         7,9475         15,444         1,287,00         8,0270         50         42,250         3,500,83         21,9955         42,673         3,556           14         15,570         1,297,50         8,0925         15,725         1,310,42         8,1731         504         42,250         3,520,83         21,9955         42,673         3,556           1																		
8         13,027         1,085,58         6,7708         13,189         1,099,08         6,8550         45         37,685         3,138,75         19,5764         38,042         3,124           9         13,421         1,118,42         6,9756         13,589         1,132,42         7,70629         46         38,575         3,214,58         20,0044         38,961         3,246           10         13,703         1,141,92         7,1221         13,874         1,156,17         7,2110         47         39,460         3,288,33         20,5094         39,865         3,21           11         1,4587         1,245,28         7,7386         15,039         1,252,55         7,8165         49         41,204         3,433,67         21,4158         41,616         3,468           13         15,291         1,274,25         7,9475         15,444         1,287,00         8,0270         50         42,250         3,50,932         21,9158         42,673         3,556           14         15,570         1,297,50         8,0925         15,725         1,310,42         8,1731         51         42,295         3,607,92         22,5066         43,728         3,664           15         15,895         1,324,8		64	19.576	75	3,138.75	665		45	7.6575	1,227.75	14,733	i	7.5816	8	1,215.58	14,587	1	
8         13,027         1,085,58         6,7708         13,189         1,099,08         6,8550         45         37,685         3,138,75         19,5764         38,042         3,124           9         13,421         1,118,42         6,9756         13,589         1,132,42         7,70629         46         38,575         3,214,58         20,0044         38,961         3,246           10         13,703         1,141,92         7,1221         13,874         1,156,17         7,2110         47         39,460         3,288,33         20,5094         39,865         3,21           11         1,4587         1,245,28         7,7386         15,039         1,252,55         7,8165         49         41,204         3,433,67         21,4158         41,616         3,468           13         15,291         1,274,25         7,9475         15,444         1,287,00         8,0270         50         42,250         3,50,932         21,9158         42,673         3,556           14         15,570         1,297,50         8,0925         15,725         1,310,42         8,1731         51         42,295         3,607,92         22,5066         43,728         3,664           15         15,895         1,324,8																		
9																		Scale 2
10																	-	
11         14,587         1,215,58         7,5816         14,733         1,227,75         7,6575         48         40,338         3,361,50         20,9667         40,741         3,395           12         14,891         1,240,92         7,7396         15,039         1,252,25         7,8165         49         41,204         3,433,67         21,4158         41,616         3,488           13         15,291         1,274,25         7,9475         15,444         1,287,00         8,0270         50         42,250         3,520,83         21,9595         42,673         3,556           14         15,570         1,297,50         8,0925         15,725         1,310,42         8,1731         51         43,295         3,607,92         22,5026         43,728         3,644           Scale 3         14         15,570         1,297,50         8,0925         15,725         1,310,42         8,1731         Scale 8         49         41,204         3,433,67         21,4158         41,616         3,468           16         16,278         1,356,50         8,4605         16,440         1,370,00         8,5447         51         43,295         3,607,92         22,5026         43,728         3,644 <th< th=""><th></th><th></th><th></th><th></th><th></th><th></th><th></th><th></th><th></th><th></th><th></th><th></th><th></th><th></th><th></th><th></th><th></th><th></th></th<>																		
12																		
13																		
14         15,570         1,297.50         8.0925         15,725         1,310.42         8.1731         51         43,295         3,607.92         22.5026         43,728         3,644           Scale 3         14         15,570         1,297.50         8.0925         15,725         1,310.42         8.1731         Scale 8         49         41,204         3,433.67         21.4158         41,616         3,468           15         15,895         1,324.58         8.2614         16,064         1,337.83         8.3441         50         42,250         3,520.83         21,9595         42,673         3,556.           16         16,278         1,336.50         8.4605         16,400         1,370.00         8.5447         51         43,295         3,607.92         22.5026         43,728         3,644           17         16,663         1,388.58         8.6606         16,830         1,402.50         8.7474         52         44,388         3,699.00         23.0707         44,832         3,738.3           18         16,911         1,415.92         8.8311         17,161         1,430.08         8.9194         53         45,494         3,7911.7         23,8645         49,493         3,7911.7         23,862																		
Scale 3         14         15,570         1,297.50         8.0925         15,725         1,310.42         8.1731         Scale 8         49         41,204         3,433.67         21,4158         41,616         3,468.           15         15,895         1,324.58         8.2614         16,054         1,337.83         8.3441         50         42,250         3,502.83         21,9595         42,673         3,565.0         43,728         3,644.         50         42,250         3,509.90         22,2502.66         43,728         3,644.         51         43,295         3,079.92         22,502.6         43,728         3,644.         51         43,295         3,079.92         22,502.6         43,788         3,644.         51         43,295         3,079.92         22,502.6         43,788         3,644.         51         43,295         3,079.92         22,502.6         43,788         3,644.         41,616         3,488         1,415.92         8,8311         17,161         1,430.08         8,9194         53         45,494         3,791.17         23,6455         45,949         3,829.         3,829.         24,2444         47,093         3,924.         24         24         24,244         47,093         3,924.         42,022.         24,116.16.16.																		
15		26	22.502	92	3,607.92	295		51	 8.1731	1,310.42	15,725		8.0925	0	1,297.50	15,570	4	
15		50	21 /15	37	2 422 67	204		calo 9 40	0 1721	1 210 42	15 725		9 0025	:0	1 207 50	15.570		Scalo 3
16       16,278       1,356.50       8.4605       16,440       1,370.00       8.5447       51       43,295       3,607.92       22.5026       43,728       3,644.         17       16,663       1,388.58       8.6606       16,830       1,402.50       8.7474       52       44,388       3,699.0       23.0707       44,832       3,736.         18       16,693       1,488.83       9.1811       17,611       1,430.08       8.9194       53       45,494       3,791.17       23.6455       45,949       3,829.         19       17,626       1,488.83       9.1811       17,802       1,483.50       9.2526       54       46,627       3,883.00       24.2344       47,093       3,922.         21       18,937       1,578.08       9.8425       19,126       1,593.83       9.9407       56       48,684       4,057.00       25.3035       49,171       4,097.         22       19,427       1,618.92       10.0972       19,621       1,635.08       10.1980       57       49,634       4,136.17       25.7973       50,130       4,177         23       19,996       1,666.50       10.3940       20,198       1,685.08       10.1980       57       49,634																		
17 16,663 1,388.58 8,6606 16,830 1,402.50 8.7474 52 44,388 3,699.00 23.0707 44,832 3,736. 18 16,991 1,415.92 8.8311 17,161 1,430.08 8.9194 53 45,494 3,791.17 23.6455 45,949 3,829. 19 17,626 1,468.83 9,1611 17,802 1,483.50 9,2526 54 46,627 3,885.58 24,2344 47,093 3,924. 20 18,270 1,522.50 9,4958 18,453 1,537.75 9,5910 55 47,796 3,983.00 24.8420 48,274 4,022. 21 18,937 1,578.08 9,8425 19,126 1,593.83 9,9407 56 48,684 4,057.00 25.3035 49,171 4,097. 22 19,427 1,618.92 10.0972 19,621 1,635.08 10.1980 57 49,634 4,136.17 25.7973 50,130 4,177. 23 19,998 1,666.50 10,3940 20,198 1,683.17 10,4979 58 50,573 4,214.42 26,2853 51,079 4,256. 24 20,652 1,721.00 10,7339 20,858 1,738.17 10,8410 59 51,514 4,292.83 26,7744 52,029 4,335. 25 21,306 1,775.50 11,0738 21,519 1,793.25 11,1845 60 52,455 4,371.25 27.6635 52,980 4,415. 26 22,001 18,33.42 11,4350 22,221 1,851.73 11,544 61 53,394 4,449.50 27.7516 53,928 4,494. 27 22,730 1,894.17 11.8139 22,958 1,913.17 11.9324 62 54,332 4,527.67 28,2391 54,875 4,572. 28 23,473 1,956.08 12,2001 23,708 1,975.67 12,3222 63 55,270 4,605.83 28,7266 55,823 4,651. 29 24,402 2,033.50 12,6830 24,646 2,053.83 12,8098 64 56,591 4,715.92 29,4132 57,157 4,763. 30 25,220 2,101.67 13.1081 25,472 2,122.67 13.2391 52,647 4,997.25 31,679 60,567 5,947. 31 26,016 2,168.00 13,5218 26,276 2,189.67 13,6570 66 58,840 4,903.33 30,5821 59,428 4,952. 32 26,784 2,232.00 13,9210 27,052 2,254.33 14,0603 67 59,967 4,997.25 31,1679 60,567 5,047. 33 27,573 2,297.75 14,3311 27,849 2,380.63 14,8836 69 62,225 5,185.42 32,3415 62,847 5,5247 5,047.																,		
18       16,991       1,415.92       8.8311       17,161       1,430.08       8.9194       53       45,494       3,791.17       23.6455       45,949       3,829.         19       17,626       1,468.83       9.1611       17,802       1,483.50       9.2526       54       46,627       3,885.68       24.2344       47,093       3,929.         20       18,937       1,578.08       9.8425       19,126       1,593.83       9.9407       56       48,684       4,057.00       25.3035       49,171       4,097.         21       18,937       1,578.08       9.8425       19,126       1,593.83       9.9407       56       48,684       4,057.00       25.3035       49,171       4,097.         22       19,427       1,618.92       10.0972       19,621       1,635.08       10.1980       57       49,634       4,136.17       25.7973       50,130       49,171       4,097.         Scale 4       22       19,427       1,618.92       10.0972       19,621       1,635.08       10.1980       57       49,634       4,136.17       25.7973       50,130       49,171       4,097.         Scale 5       1,306.50       1,721.00       1,635.08       1,683.17       1																		
19 17,626 1,468.83 9.1611 17,802 1,483.50 9.2526 54 46,627 3,885.58 24.2344 47,093 3,924. 20 18,270 1,522.50 9,4958 18,453 1,537.75 9,5910 55 47,796 3,983.00 24,8420 48,274 4,022. 21 18,937 1,578.08 9,8425 19,126 1,593.83 9,9407 56 48,684 4,057.00 25,3035 49,171 4,097. 22 19,427 1,618.92 10.0972 19,621 1,635.08 10.1980  Scale 4 22 19,427 1,618.92 10.0972 19,621 1,635.08 10.1980  Scale 4 22 19,427 1,618.92 10.0972 19,621 1,635.08 10.1980  Scale 4 22 19,427 1,618.92 10.0972 19,621 1,635.08 10.1980  Scale 5 10,497 1,618.92 10.0972 19,621 1,635.08 10.1980  Scale 9 56 48,684 4,057.00 25,3035 49,171 4,097. 23 19,998 1,666.50 10.3940 20,198 1,683.17 10,4979 58 50,573 4,214.42 26,2853 51,079 4,256. 24 20,652 1,721.00 10,7339 20,858 1,738.17 10,8410 59 51,514 4,292.83 26,7744 52,029 4,335. 25 21,306 1,775.50 11.0738 21,519 1,793.25 11.1845 60 52,455 4,371.25 27,2635 52,980 4,445. 26 22,001 1,833.42 11,4350 22,221 1,851.75 11.5494 61 53,394 4,449.50 27,7516 53,928 4,494. 27 22,730 1,894.17 11,8139 22,958 1,913.17 11,9324 62 54,332 4,527.67 28,2391 54,875 4,572. 28 23,473 1,956.08 12,2001 23,708 1,975.67 12,3222 63 55,270 4,605.83 28,7266 55,823 4,651. 29 24,402 2,033.50 12,6830 24,646 2,053.83 12,8098 64 56,591 4,715.92 29,4132 57,157 4,763.  Scale 5 30 25,220 2,101.67 13,1081 25,472 2,122.67 13,2391  Scale 6 4 56,591 4,715.92 29,4132 57,157 4,763.  31 26,016 2,168.00 13,5218 26,276 2,188.67 13,6570 66 58,840 4,903.33 30,5821 59,428 4,952. 32 26,784 2,232.00 13,9210 27,052 2,254.33 14,0603 67 59,967 4,997.25 31,1679 60,567 5,047. 33 27,573 2,297.75 14,3311 27,849 2,320.75 14,4745 68 60 60,998 5,091.50 31,7557 61,709 5,142. 34 28,353 2,362.75 14,3311 27,849 2,320.75 14,4745 68 60 62,225 5,185.42 32,3415 62,847 5,237.																,		
20 18,270 1,522.50 9.4958 18,453 1,537.75 9.5910 55 47,796 3,983.00 24.8420 48,274 4,022. 21 18,937 1,578.08 9.8425 19,126 1,593.83 9.9407 56 48,684 4,057.00 25.3035 49,171 4,097. 22 19,427 1,618.92 10.0972 19,621 1,635.08 10.1980  Scale 4 22 19,427 1,618.92 10.0972 19,621 1,635.08 10.1980  Scale 4 22 19,427 1,618.92 10.0972 19,621 1,635.08 10.1980  Scale 4 22 19,427 1,618.92 10.0972 19,621 1,635.08 10.1980  Scale 5 20 10,000 10.7339 20,858 1,738.17 10.8410 59 51,514 4,292.83 26,7744 52,029 4,335. 25 21,306 1,775.50 11.0738 21,519 1,793.25 11.1845 60 52,455 4,371.25 27,2635 52,980 4,415. 26 22,001 1,833.42 11.4350 22,221 1,851.75 11.5494 61 53,394 4,449.50 27,7516 53,928 4,494. 27 22,730 1,894.17 11.8139 22,958 1,913.17 11.9324 62 54,332 4,527.67 28,2391 54,875 4,572. 28 23,473 1,956.08 12,2001 23,708 1,975.67 12,3222 63 55,270 4,605.83 28,7266 55,823 4,651. 29 24,402 2,033.50 12,6830 24,646 2,053.83 12,8098 64 56,591 4,715.92 29,4132 57,157 4,763.  Scale 5 30 25,220 2,101.67 13.1081 25,472 2,122.67 13.2391  Scale 6 5 30 25,220 2,101.67 13.1081 25,472 2,122.67 13.2391  Scale 7 32,606 2,168.00 13,5218 26,276 2,189.67 13.6570 66 58,840 4,903.33 30.5821 59,428 4,952. 32 26,784 2,232.00 13,9210 27,052 2,254.33 14.0603 67 59,967 4,997.25 31.1679 60,567 5,047. 33 27,573 2,297.75 14,3311 27,849 2,320.75 14,4745 68 61,098 5,091.50 31.7557 61,709 5,142. 34 28,353 2,362.75 14,7365 28,636 2,386.33 14.8836 69 62,225 5,185.42 32.3415 66,2847 5,237																,		
21 18,937 1,578.08 9.8425 19,126 1,593.83 9,9407 56 48,684 4,057.00 25.3035 49,171 4,097. 22 19,427 1,618.92 10.0972 19,621 1,635.08 10.1980  Scale 4 22 19,427 1,618.92 10.0972 19,621 1,635.08 10.1980 57 49,634 4,136.17 25.7973 50,130 4,177. 23 19,998 1,666.50 10.3940 20,198 1,883.17 10.4979 58 50,573 4,214.42 26.2853 51,079 4,256. 24 20,652 1,721.00 10.7339 20,858 1,738.17 10.8410 59 51,514 4,292.83 26,2764 52,929 4,335. 25 21,306 1,775.50 11.0738 21,519 1,793.25 11.1845 60 52,455 4,371.25 27.2635 52,980 4,415. 26 22,001 1,833.42 11.4350 22,221 1,851.75 11.5494 61 53,394 4,449.50 27.7516 53,928 4,494. 27 22,730 1,894.17 11.8139 22,958 1,913.17 11.9324 62 54,332 4,527.67 28.2391 54,875 4,572. 28 23,473 1,956.08 12.2001 23,708 1,975.67 12.3222 63 55,270 4,605.83 28.7266 55,823 4,651. 29 24,402 2,033.50 12.6830 24,646 2,053.83 12.8098 64 56,591 4,715.92 29,4132 57,157 4,763.  Scale 5 30 25,220 2,101.67 13.1081 25,472 2,122.67 13.2391  Scale 10 64 56,591 4,715.92 29,4132 57,157 4,763.  Scale 5 30 25,220 2,101.67 13.1081 25,472 2,122.67 13.2391  Scale 10 64 56,591 4,715.92 29,4132 57,157 4,763.  Scale 5 30 25,220 2,101.67 13.1081 25,472 2,122.67 13.2391  Scale 6 5 57,715 4,809.58 29,9974 58,292 4,857. 31 26,016 2,168.00 13.5218 26,276 2,189.67 13.6570 66 58,840 4,903.33 30.5821 59,428 4,952. 32 26,784 2,232.00 13.9210 27,052 2,254.33 14.0603 67 59,967 4,997.25 31.1679 60,567 5,047. 33 27,573 2,297.75 14.3311 27,849 2,320.75 14.4745 68 61,098 5,091.50 31.7557 61,709 5,142. 34 28,353 2,362.75 14.7365 28,636 2,386.33 14.8836 69 62,225 5,185.44 32.3415 62,847 5,237.																		
22         19,427         1,618.92         10.0972         19,621         1,635.08         10.1980           Scale 4         22         19,427         1,618.92         10.0972         19,621         1,635.08         10.1980         56         48,684         4,057.00         25.3035         49,171         4,097.           Scale 4         22         19,427         1,618.92         10.0972         19,621         1,635.08         10.1980         57         49,634         4,136.17         25.7973         50,130         4,177.           23         19,998         1,666.50         10.3940         20,198         1,683.17         10.4979         58         50,573         4,214.42         26.2853         51,079         4,256.           24         20,652         1,721.00         10.7339         20,858         1,738.17         10.8410         59         51,514         4,292.83         26.7744         52,029         4,335.           25         21,306         1,775.50         11.0738         21,519         1,793.25         11.1845         60         52,455         4,371.25         27.2635         52,980         4,415.           26         22,001         1,833.42         11.8139         22,958         1,913																		
Scale 4         22         19,427         1,618.92         10,0972         19,621         1,635.08         10,1980         56         48,684         4,057.00         25,3035         49,171         4,097.           Scale 4         22         19,427         1,618.92         10,0972         19,621         1,635.08         10,1980         57         49,634         4,136.17         25,7973         50,130         4,177.           23         19,998         1,666.50         10,3940         20,198         1,688.17         10,4979         58         50,573         4,214.42         26.2853         51,079         4,256.           24         20,652         1,7721.00         10,7339         20,858         1,738.17         10.8410         59         51,514         4,292.83         26.7744         52,029         4,335.           25         21,306         1,775.50         11,0738         21,519         1,793.25         11.1845         60         52,455         4,371.25         27.2635         52,980         4,415.           26         22,001         1,833.42         11.4350         22,221         1,851.75         11.5494         61         53,394         4,449.50         27.7516         53,928         4,952.		JJ	25.505	,,,	4,037.00	J0 <del>4</del>		30										
Scale 4         22         19,427         1,618.92         10.0972         19,621         1,635.08         10.1980         57         49,634         4,136.17         25.7973         50,130         4,177.           23         19,998         1,666.50         10.3940         20,198         1,683.17         10.4979         58         50,573         4,214.42         26.2853         51,079         4,256.           24         20,652         1,721.00         10.7339         20,858         1,738.17         10.8410         59         51,514         4,292.83         26.7744         52,029         4,355.           25         21,306         1,775.50         11.0738         21,519         1,793.25         11.1845         60         52,455         4,371.25         27,2635         52,029         4,345.1           26         22,001         1,833.42         11.4350         22,221         1,851.75         11.5494         61         53,394         4,449.50         27.7516         53,928         4,494.           27         22,730         1,894.17         11.8139         22,958         1,913.17         11.9324         62         54,332         4,527.67         28.2391         54,875         4,572.           28 <th></th> <th>35</th> <th>25 303</th> <th>00</th> <th>4 057 00</th> <th>884</th> <th></th> <th>cale 9 56</th> <th>10.1900</th> <th>1,033.00</th> <th>13,021</th> <th></th> <th>10.0372</th> <th>,<u>z</u></th> <th>1,010.32</th> <th>13,421</th> <th>_</th> <th></th>		35	25 303	00	4 057 00	884		cale 9 56	10.1900	1,033.00	13,021		10.0372	, <u>z</u>	1,010.32	13,421	_	
23         19,998         1,666.50         10.3940         20,198         1,683.17         10.4979         58         50,573         4,214.42         26.2853         51,079         4,256.           24         20,652         1,721.00         10.7339         20,858         1,738.17         10.8410         59         51,514         4,292.83         26.7744         52,029         4,335.           25         21,306         1,775.50         11.0738         21,519         1,793.25         11.1845         60         52,455         4,371.25         27.2635         52,980         4,415.           26         22,001         1,833.42         11.4350         22,221         1,851.75         11.5494         61         53,394         4,449.50         27.7516         53,928         4,494.           27         22,730         1,894.17         11.8139         22,958         1,913.17         11.9324         62         54,332         4,527.67         28.2391         54,875         4,572.           28         23,473         1,966.08         12.2001         23,708         1,975.67         12.32222         63         55,270         4,606.83         28.7266         55,823         4,651.           29         24,402 <th></th> <th></th> <th></th> <th></th> <th></th> <th></th> <th></th> <th></th> <th>10.1980</th> <th>1.635.08</th> <th>19.621</th> <th></th> <th>10.0972</th> <th>2</th> <th>1.618.92</th> <th>19,427</th> <th>2</th> <th>Scale 4</th>									10.1980	1.635.08	19.621		10.0972	2	1.618.92	19,427	2	Scale 4
24         20,652         1,721.00         10.7339         20,858         1,738.17         10.8410         59         51,514         4,292.83         26.7744         52,029         4,335.           25         21,306         1,775.50         11.0738         21,519         1,793.25         11.1845         60         52,455         4,371.25         27.2635         52,980         4,415.           26         22,001         1,833.42         11.4350         22,221         1,851.75         11.5494         61         53,394         4,449.50         27.7516         53,928         4,494.           27         22,730         1,894.17         11.8139         22,958         1,913.17         11.9324         62         54,332         4,527.67         28.2391         54,875         4,572.           28         23,473         1,956.08         12.2001         23,708         1,975.67         12.3222         63         55,270         4,605.83         28.7266         55,823         4,651.           29         24,402         2,033.50         12.6830         24,646         2,053.83         12.8098         64         56,591         4,715.92         29.4132         57,157         4,763.           30         25,220																,		
25         21,306         1,775.50         11.0738         21,519         1,793.25         11.1845         60         52,455         4,371.25         27.2635         52,980         4,415.           26         22,001         1,833.42         11.4350         22,221         1,851.75         11.5494         61         53,394         4,449.50         27.7516         53,928         4,494.           27         22,730         1,894.17         11.8139         22,958         1,913.17         11.9324         62         54,332         4,527.67         28.2391         54,875         4,572.           28         23,473         1,956.08         12.2001         23,708         1,975.67         12.3222         63         55,270         4,605.83         28.7266         55,823         4,651.           29         24,402         2,033.50         12.6830         24,646         2,053.83         12.8098         64         56,591         4,715.92         29.4132         57,157         4,763.           30         25,220         2,101.67         13.1081         25,472         2,122.67         13.2391         65         57,715         4,809.58         29.9974         58,292         4,857.           31         26,016																		
26         22,001         1,833.42         11,4350         22,221         1,851.75         11.5494         61         53,394         4,449.50         27.7516         53,928         4,494.27           27         22,730         1,894.17         11.8139         22,958         1,913.17         11.9324         62         54,332         4,527.67         28.2391         54,875         4,572           28         23,473         1,956.08         12.2001         23,708         1,975.67         12.3222         63         55,270         4,605.83         28.7266         55,823         4,651           29         24,402         2,033.50         12.6830         24,646         2,053.83         12.8098         64         56,591         4,715.92         29.4132         57,157         4,763           30         25,220         2,101.67         13.1081         25,472         2,122.67         13.2391         5cale 10 64         56,591         4,715.92         29.4132         57,157         4,763           Scale 5         30         25,220         2,101.67         13.1081         25,472         2,122.67         13.2391         65         57,715         4,809.58         29.9974         58,292         4,857																		
27         22,730         1,894.17         11.8139         22,958         1,913.17         11.9324         62         54,332         4,527.67         28.2391         54,875         4,572           28         23,473         1,956.08         12.2001         23,708         1,975.67         12.3222         63         55,270         4,605.83         28.7266         55,823         4,651           29         24,402         2,033.50         12.6830         24,646         2,053.83         12.8098         64         56,591         4,715.92         29.4132         57,157         4,763           30         25,220         2,101.67         13.1081         25,472         2,122.67         13.2391         Scale 10 64         56,591         4,715.92         29.4132         57,157         4,763           Scale 5         30         25,220         2,101.67         13.1081         25,472         2,122.67         13.2391         Scale 10 64         56,591         4,715.92         29.4132         57,157         4,763           Scale 5         30         25,220         2,101.67         13.1081         25,472         2,122.67         13.2391         65         57,715         4,809.58         29.9974         58,292         4,857																		
28       23,473       1,956.08       12.2001       23,708       1,975.67       12.3222       63       55,270       4,605.83       28.7266       55,823       4,651.         29       24,402       2,033.50       12.6830       24,646       2,053.83       12.8098       64       56,591       4,715.92       29.4132       57,157       4,763.         30       25,220       2,101.67       13.1081       25,472       2,122.67       13.2391       Scale 10 64       56,591       4,715.92       29.4132       57,157       4,763.         Scale 5       30       25,220       2,101.67       13.1081       25,472       2,122.67       13.2391       Scale 10 64       56,591       4,715.92       29.4132       57,157       4,763.         Scale 5       30       25,220       2,101.67       13.1081       25,472       2,122.67       13.2391       65       57,715       4,809.58       29.9974       58,292       4,857.         31       26,016       2,168.00       13.5218       26,276       2,189.67       13.6570       66       58,840       4,903.33       30.5821       59,428       4,952.         32       26,784       2,232.00       13.9210       27,849       2,320.																		
29         24,402         2,033.50         12,6830         24,646         2,053.83         12,8098         64         56,591         4,715.92         29,4132         57,157         4,763.           30         25,220         2,101.67         13.1081         25,472         2,122.67         13.2391         Scale 10 64         56,591         4,715.92         29,4132         57,157         4,763.           Scale 5         30         25,220         2,101.67         13.1081         25,472         2,122.67         13.2391         65         57,715         4,809.58         29,9974         58,292         4,857.           31         26,016         2,168.00         13.5218         26,276         2,189.67         13.6570         66         58,840         4,903.33         30.5821         59,428         4,952.           32         26,784         2,232.00         13.9210         27,052         2,254.33         14.0603         67         59,967         4,997.25         31.1679         60,567         5,047.           33         27,573         2,297.75         14.3311         27,849         2,320.75         14.4745         68         61,098         5,091.50         31.7557         61,709         5,142. <t< th=""><th></th><th></th><th></th><th></th><th></th><th></th><th></th><th></th><th></th><th></th><th></th><th></th><th></th><th></th><th></th><th>,</th><th></th><th></th></t<>																,		
30         25,220         2,101.67         13.1081         25,472         2,122.67         13.2391           Scale 5 30         25,220         2,101.67         13.1081         25,472         2,122.67         13.2391         65         57,715         4,809.58         29.9974         58,292         4,857.           31         26,016         2,168.00         13.5218         26,276         2,189.67         13.6570         66         58,840         4,903.33         30.5821         59,428         4,952.           32         26,784         2,232.00         13.9210         27,052         2,254.33         14.0603         67         59,967         4,997.25         31.1679         60,567         5,047.           33         27,573         2,297.75         14.3311         27,849         2,320.75         14.4745         68         61,098         5,091.50         31.7557         61,709         5,142.           34         28,353         2,362.75         14.7365         28,636         2,386.33         14.8836         69         62,225         5,185.42         32.3415         62,847         5,237.																		
Scale 5         30         25,220         2,101.67         13.1081         25,472         2,122.67         13.2391         65         57,715         4,809.58         29.9974         58,292         4,857.           31         26,016         2,168.00         13.5218         26,276         2,189.67         13.6570         66         58,840         4,903.33         30.5821         59,428         4,952.           32         26,784         2,232.00         13.9210         27,052         2,254.33         14.0603         67         59,967         4,997.25         31.1679         60,567         5,047.           33         27,573         2,297.75         14.3311         27,849         2,320.75         14.4745         68         61,098         5,091.50         31.7557         61,709         5,142.           34         28,353         2,362.75         14.7365         28,636         2,386.33         14.8836         69         62,225         5,185.42         32.3415         62,847         5,237.			20.110		1,7 10.02													
Scale 5         30         25,220         2,101.67         13.1081         25,472         2,122.67         13.2391         65         57,715         4,809.58         29.9974         58,292         4,857.           31         26,016         2,168.00         13.5218         26,276         2,189.67         13.6570         66         58,840         4,903.33         30.5821         59,428         4,952.           32         26,784         2,232.00         13.9210         27,052         2,254.33         14.0603         67         59,967         4,997.25         31.1679         60,567         5,047.           33         27,573         2,297.75         14.3311         27,849         2,320.75         14.4745         68         61,098         5,091.50         31.7557         61,709         5,142.           34         28,353         2,362.75         14.7365         28,636         2,386.33         14.8836         69         62,225         5,185.42         32.3415         62,847         5,237.	_	32	29.413	92	4,715.92	591		cale 10 64		,							Ì	
31       26,016       2,168.00       13.5218       26,276       2,189.67       13.6570       66       58,840       4,903.33       30.5821       59,428       4,952.         32       26,784       2,232.00       13.9210       27,052       2,254.33       14.0603       67       59,967       4,997.25       31.1679       60,567       5,047.         33       27,573       2,297.75       14.3311       27,849       2,320.75       14.4745       68       61,098       5,091.50       31.7557       61,709       5,142.         34       28,353       2,362.75       14.7365       28,636       2,386.33       14.8836       69       62,225       5,185.42       32.3415       62,847       5,237.								65	13.2391	2,122.67	 25,472		13.1081	57	2,101.67	25,220	)	Scale 5 :
32       26,784       2,232.00       13.9210       27,052       2,254.33       14.0603       67       59,967       4,997.25       31.1679       60,567       5,047.         33       27,573       2,297.75       14.3311       27,849       2,320.75       14.4745       68       61,098       5,091.50       31.7557       61,709       5,142.         34       28,353       2,362.75       14.7365       28,636       2,386.33       14.8836       69       62,225       5,185.42       32.3415       62,847       5,237.																		
33     27,573     2,297.75     14.3311     27,849     2,320.75     14.4745     68     61,098     5,091.50     31.7557     61,709     5,142.       34     28,353     2,362.75     14.7365     28,636     2,386.33     14.8836     69     62,225     5,185.42     32.3415     62,847     5,237.																		
<b>34</b> 28,353 2,362.75 14.7365 28,636 2,386.33 14.8836 <b>69</b> 62,225 5,185.42 32.3415 62,847 5,237.		57	31.755			98		68		2,320.75			14.3311			27,573		
<b>35</b> 28,947 2,412.25 15.0452 29,236 2,436.33 15.1954 <b>70</b> 63,354 5,279.50 32.9283 63,988 5,332.																		
<b>36</b> 29,714 2,476.17 15.4439 30,011 2,500.92 15.5982 <b>71</b> 64,481 5,373.42 33.5140 65,126 5,427.																		
<b>37</b> 30,546 2,545.50 15.8763 30,851 2,570.92 16.0348 <b>72</b> 65,795 5,482.92 34.1970 66,453 5,537.																,		
<b>38</b> 31,439 2,619.92 16.3404 31,754 2,646.17 16.5042																,		

#### Notes:

SCP's 4-10 increased by 1.25% from 1 April 2009. All other SCP's increased by 1%.

National Minimum Wage from 1 October 2009 (1 October 2008 in brackets) Age 22 and over £5.80 (£5.73) Age 18-21 £4.83 (£4.77) Under 18 £3.57 (£3.53)

# **Winchester City Council Pay Scales**

<u>Locally agreed increase effective 01/04/09 to bring scales 8-10 in line with NJC scales JNC for CO's scales with uplift applied 01/04/09 for scales 8-10 (points 49-72 inclusive)</u>

# ONLY applicable to Officers on JNC Chief Officer Conditions Of Service

		01/04/2008	Month	Hour		01/04/2009	Month	Hour
Scale 8	49	41,204.00	3,433.67	21.4158		41,616.00	3,468.00	21.6299
	50	42,250.00	3,520.83	21.9595		42,673.00	3,556.08	22.1793
	51	43,295.00	3,607.92	22.5026		43,728.00	3,644.00	22.7277
	52	44,388.00	3,699.00	23.0707		44,832.00	3,736.00	23.3015
	53	45,494.00	3,791.17	23.6455		45,949.00	3,829.08	23.8820
	54	46,627.00	3,885.58	24.2344		47,093.00	3,924.42	24.4766
	55	47,796.00	3,983.00	24.8420		48,274.00	4,022.83	25.0904
	56	48,684.00	4,057.00	25.3035		49,171.00	4,097.58	25.5567
Scale 9	56	48,684.00	4,057.00	25.3035		49,171.00	4,097.58	25.5567
	57	49,634.00	4,136.17	25.7973		50,130.00	4,177.50	26.0551
	58	50,573.00	4,214.42	26.2853		51,079.00	4,256.58	26.5483
	59	51,514.00	4,292.83	26.7744		52,029.00	4,335.75	27.0421
	60	52,455.00	4,371.25	27.2635		52,980.00	4,415.00	27.5364
	61	53,394.00	4,449.50	27.7516		53,928.00	4,494.00	28.0291
	62	54,332.00	4,527.67	28.2391		54,875.00	4,572.92	28.5213
	63	55,270.00	4,605.83	28.7266		55,823.00	4,651.92	29.0140
	64	56,591.00	4,715.92	29.4132		57,157.00	4,763.08	29.7074
Scale 10	64	56,591.00	4,715.92	29.4132		57,157.00	4,763.08	29.7074
	65	57,715.00	4,809.58	29.9974		58,292.00	4,857.67	30.2973
	66	58,840.00	4,903.33	30.5821		59,428.00	4,952.33	30.8877
	67	59,967.00	4,997.25	31.1679		60,567.00	5,047.25	31.4797
	68	61,098.00	5,091.50	31.7557		61,709.00	5,142.42	32.0733
	69	62,225.00	5,185.42	32.3415		62,847.00	5,237.25	32.6648
	70	63,354.00	5,279.50	32.9283		63,988.00	5,332.33	33.2578
	71	64,481.00	5,373.42	33.5140		65,126.00	5,427.17	33.8493
	72	65,795.00	5,482.92	34.1970		66,453.00	5,537.75	34.5390
Scale 11	72	65,603.00	5,466.92	34.0972	Unchanged	65,603.00	5,466.92	34.0972
	73	66,912.00	5,576.00	34.7775	Unchanged	66,912.00	5,576.00	34.7775
	74	68,229.00	5,685.75	35.4621	Unchanged	68,229.00	5,685.75	35.4621
	75	69,539.00	5,794.92	36.1429	Unchanged	69,539.00	5,794.92	36.1429
	76	70,852.00	5,904.33	36.8254	Unchanged	70,852.00	5,904.33	36.8254
	77	72,163.00	6,013.58	37.5068	Unchanged	72,163.00	6,013.58	37.5068
	78	73,476.00	6,123.00	38.1892	Unchanged	73,476.00	6,123.00	38.1892
	79	74,783.00	6,231.92	38.8685	Unchanged	74,783.00	6,231.92	38.8685
Scale 12	79	74,783.00	6,231.92	38.8685	Unchanged	74,783.00	6,231.92	38.8685
Julie 12	80	76,103.00	6,341.92	39.5546	Unchanged	76,103.00	6,341.92	39.5546
	81	70,103.00	6,450.83	40.2339	Unchanged	70,103.00	6,450.83	40.2339
	82	78,724.00	6,560.33	40.2339	Unchanged	78,724.00	6,560.33	40.2339
	83	80,037.00	6,669.75	41.5993	Unchanged	80,037.00	6,669.75	41.5993
	84	81,347.00	6,778.92	42.2801	Unchanged	81,347.00	6,778.92	42.2801
	U-T	01,047.00	0,110.02	72.2001	Jilonangeu	01,047.00	0,110.02	72.2001

#### Notes

Only scales 8-10 (points 49-72) have been increased in line with the final NJC pay award: 1% from 1 April 2009

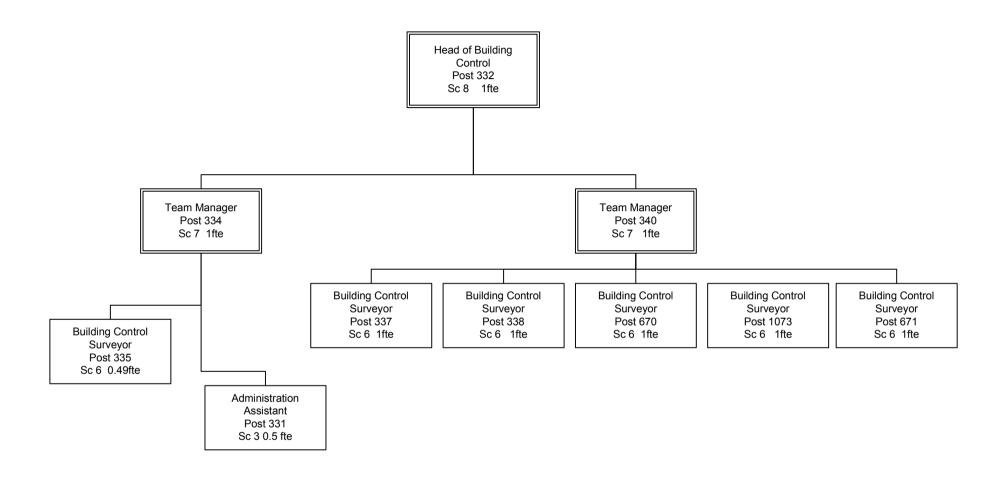
19

# JNC for CX Pay Award applied 01/04/2008 for grade 13 (points 84-89 inclusive). ONLY applicable to Officers on JNC Chief Executive Conditions Of Service.

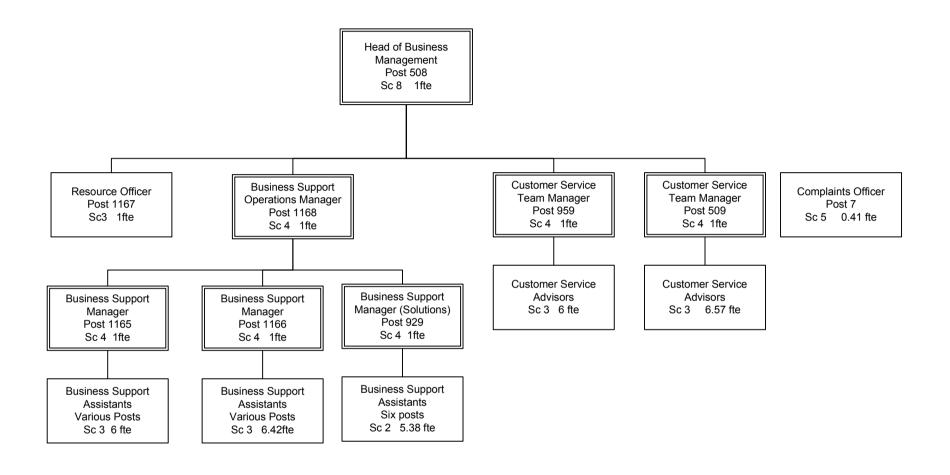
		01/04/2007	Month	Hour	01/04/2008	Month	Hour
Scale 13	84	79404	6617.00	41.2703	81351	6779.2500	42.2822
	85	81966	6830.50	42.6019	83976	6998.0000	43.6466
	86	84528	7044.00	43.9335	86601	7216.7500	45.0109
	87	87084	7257.00	45.2620	89220	7435.0000	46.3721
	88	89646	7470.50	46.5936	91845	7653.7500	47.7365
	89	92208	7684.00	47.9252	94467	7872.2500	49.0993

#### Notes:

All points increased by 2.45% from 1 April 2008.



Building Control Team Total Number of FTE's 8.99 Vacant or unfilled FTE 0.50 Current Headcount 9

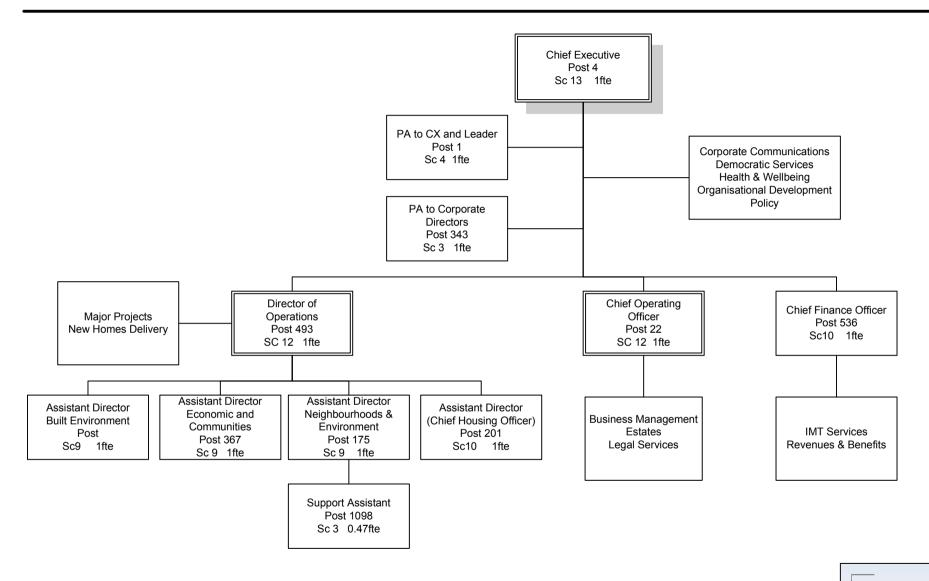


Apprentice
Temporary to 31/08/13
Post 1137
Sc 1fte

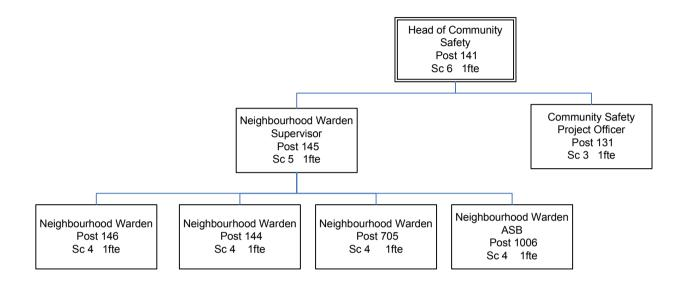
Apprentice
Temporary to 31/08/13
Post 1027
Sc 1fte

Apprentice
Temporary to 31/08/13
Post 1116
Sc 1fte

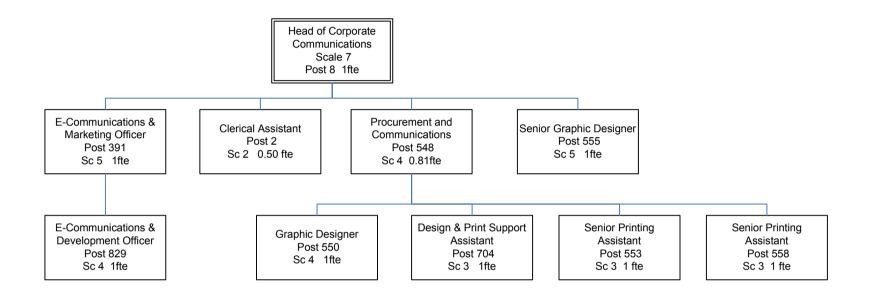
Customer Service Team Total Number of FTE's 38.78 Total Number of Temporary FTE 3.00 Vacant of unfilled FTE 3.57 Current Headcount 44



Corporate Management Team Total Number of FTE's 10.47 Headcount 11

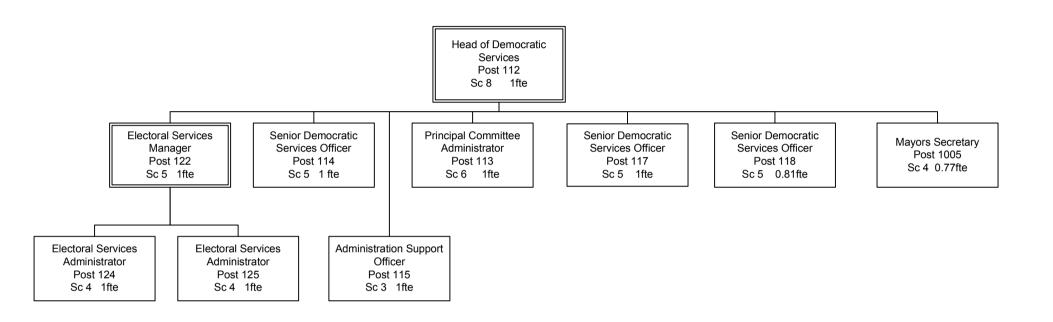


Community Safety Team Total Number of FTE's 7.00 Unfilled or vacant FTE's 0.00 Headcount 7



Head of Corporate Communications (Maternity Cover) Temporary to 21/11/13 Post 1153 Sc 7 1 fte Corporate Comms
Admin
Maternity Cover
Temporary to 14/4/14
Post 1189
Sc 3 1fte

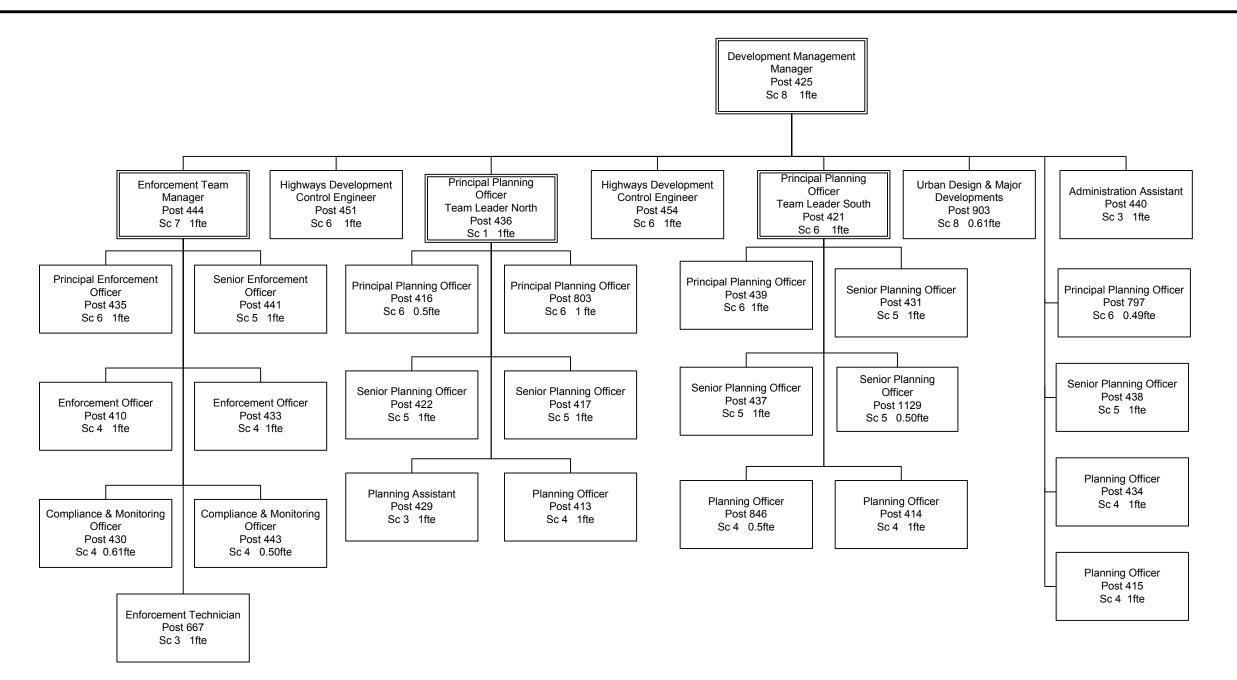
Corporate Communications Total Number of FTE's 9.31 Total Number of Temporary FTE 2.00 Vacant or unfilled 1.05 FTE Current Headcount 10



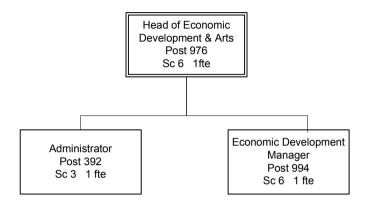
Apprentice
Temporary to 2/9/13
Post 1131
Sc 1fte

Democratic Services
Officer
Temporary to 31/11/14
Post 1190
Sc 4 1fte

Democratic Services Team Total Number of FTE's 9.57 Total Temporary FTE 2.00 Current Headcount 11

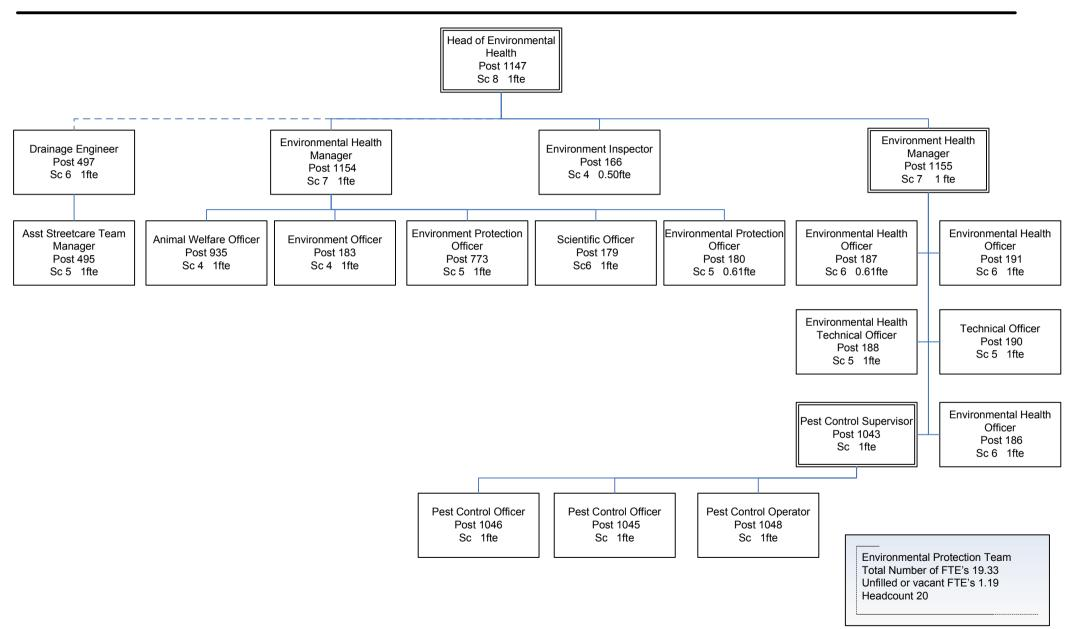


West of Waterlooville Implementation Officer Temporary to 3/6/13 Post 833 Sc 5 1fte Planning Officer (Maternity Cover) Temporary to 2/9/13 Post 1137 Sc 4 1fte Development Management
Total Number of FTE's 27.77
Vacant or unfilled FTE's 1.03
Total Number of Temporary FTE's 2.00
Headcount 32

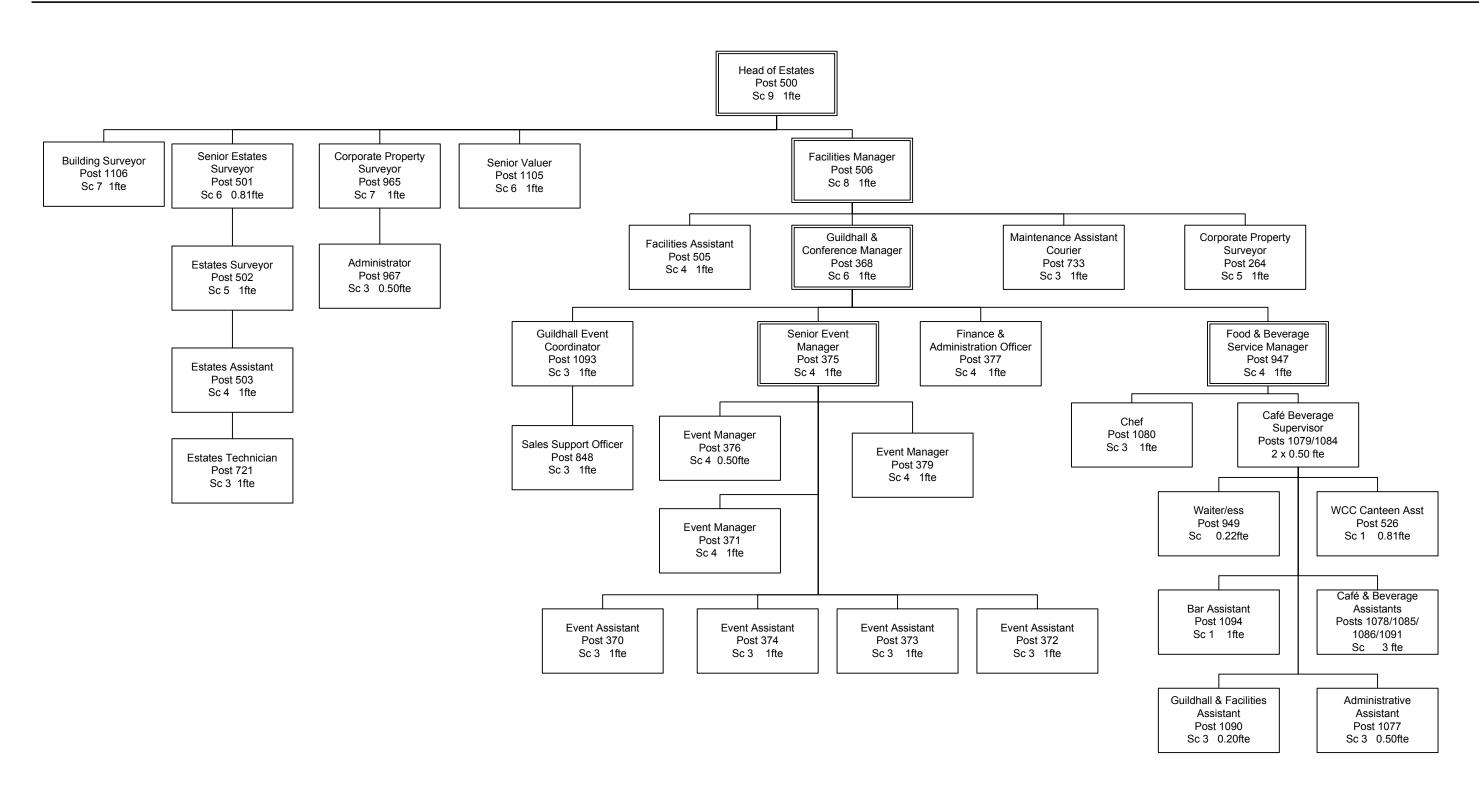


LEADER Programme Manager Temporary to 31/12/13 Post 884 Sc 5 1 fte LEADER Programme Officer Temporary to 1/12/13 Post 907 Sc 4 0.61 fte Market Towns'
Development Officer
Temporary to 31/05/14
Post 1176
Sc 4 0.81 fte

Apprentice Temporary to 19/08/13 Post 1130 Sc 1 fte Economic Development Team Total Number of FTE's 3.00 Total Number of Temporary FTE's 3.42 Vacant or Unfilled FTE's 1.89 Headcount 7



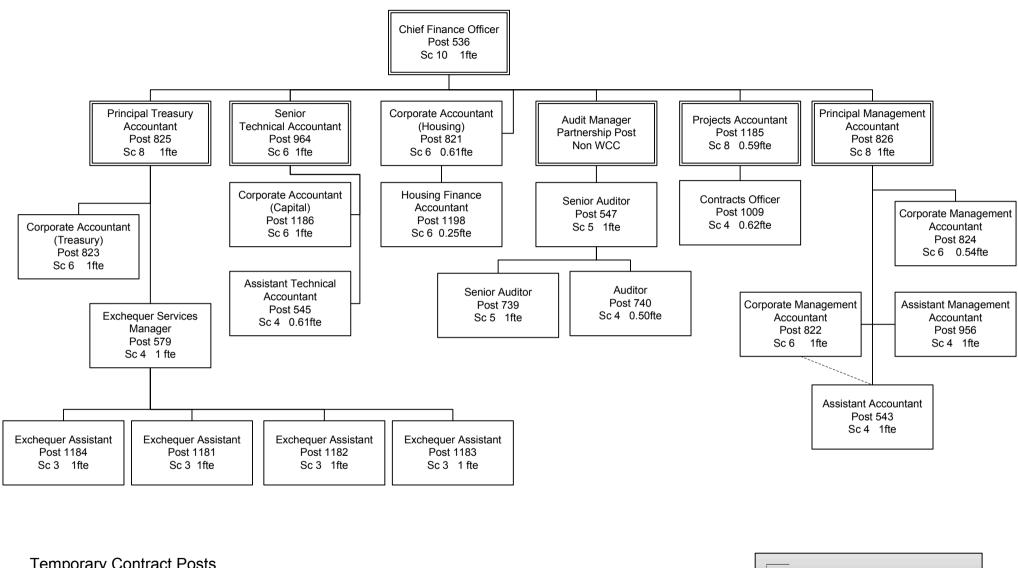
Estates Team



29

# **Temporary Posts**

Energy Manager Temporary to 26/4/12 Post 1020 Sc 4 0.49fte Café Apprentice Temporary to 30/4/12 Post 1089 Sc 1fte Sales Support Officer Temporary to 13/3/14 Post 1192 Sc 3 1fte Guildhall & Conference Manager Temporary to 31/7/13 Post 1148 Sc 6 1fte Estates Team
Total Number of FTE's 32.54
Total Number of temporary FTE's 3.49
Vacant or unfilled FTE's 9.73
Headcount 28



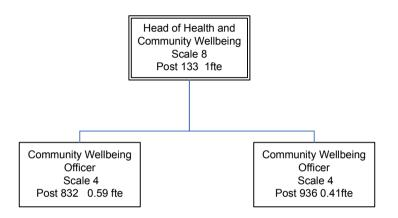
**Exchequer Assistant** Temporary to 31/07/13 Post 1125 Sc 3 1.00 fte

Accounts Payable Officer Temporary to 31/08/13 Post 571 Sc 3 0.68fte

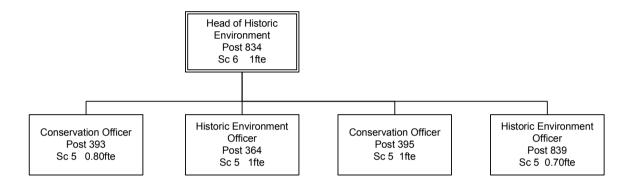
Finance Apprentice Temporary to 06/08/13 Post 1123 Sc 1fte

Principal Housing Accountant Temporary to 06/08/13 Post 1097 Sc 9 0.50fte

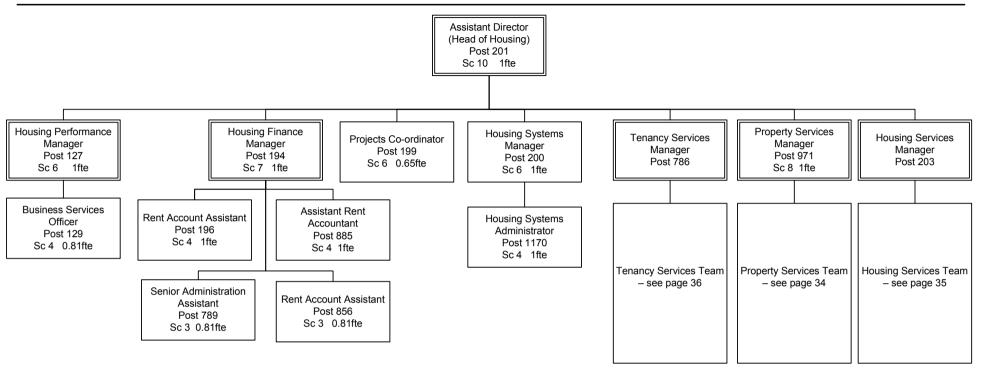
Financial Service Team Total Number of FTE's 19.72 Vacant and unfilled FTE 5.27 Total number of temporary FTE's 3.18 Headcount 21



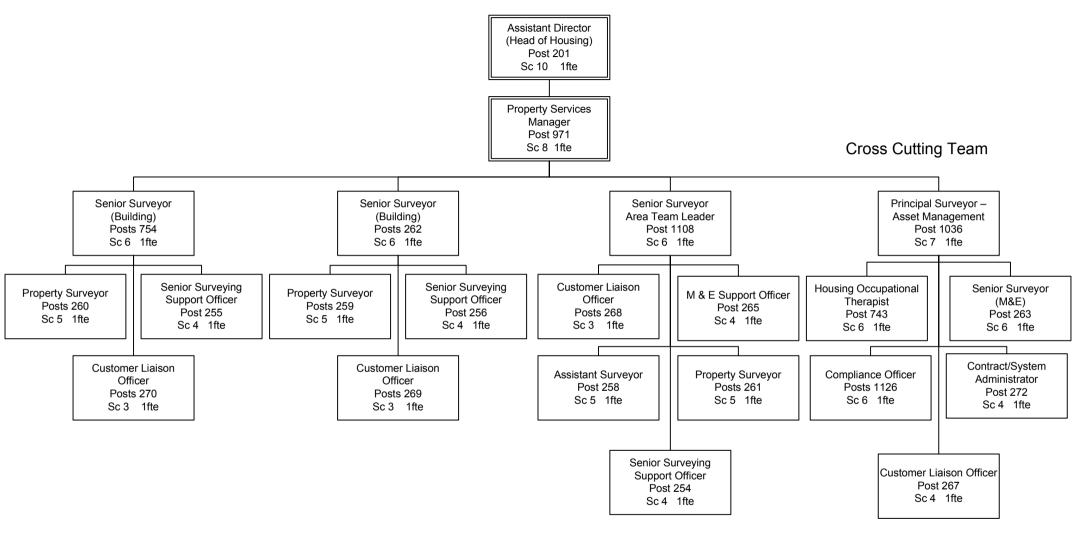
Community Wellbeing Team Total Number of FTE's 2.00 Total vacant or unfilled FTE's 0.41 Headcount 2



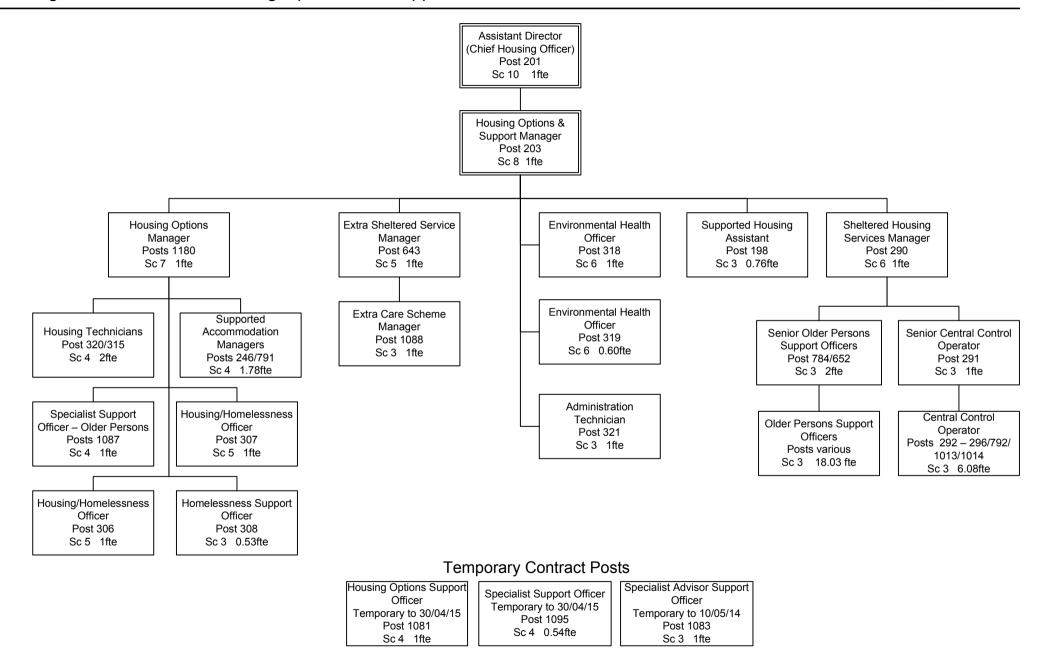
Historic Environment Team Number of fte's 4.50 Vacant or unfilled FTE's 0.19 Headcount 5

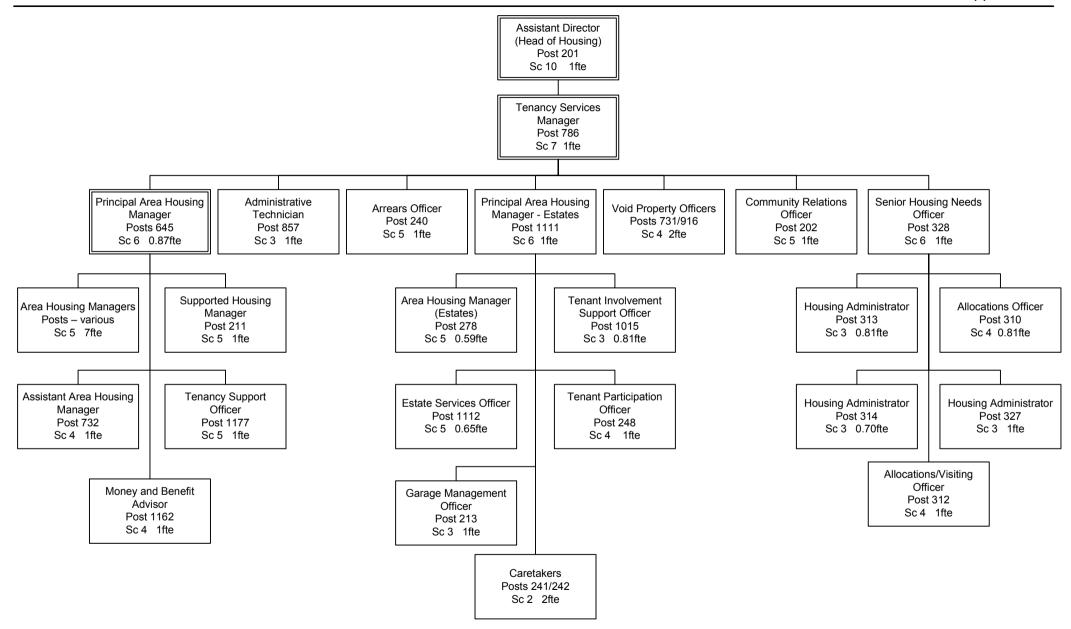


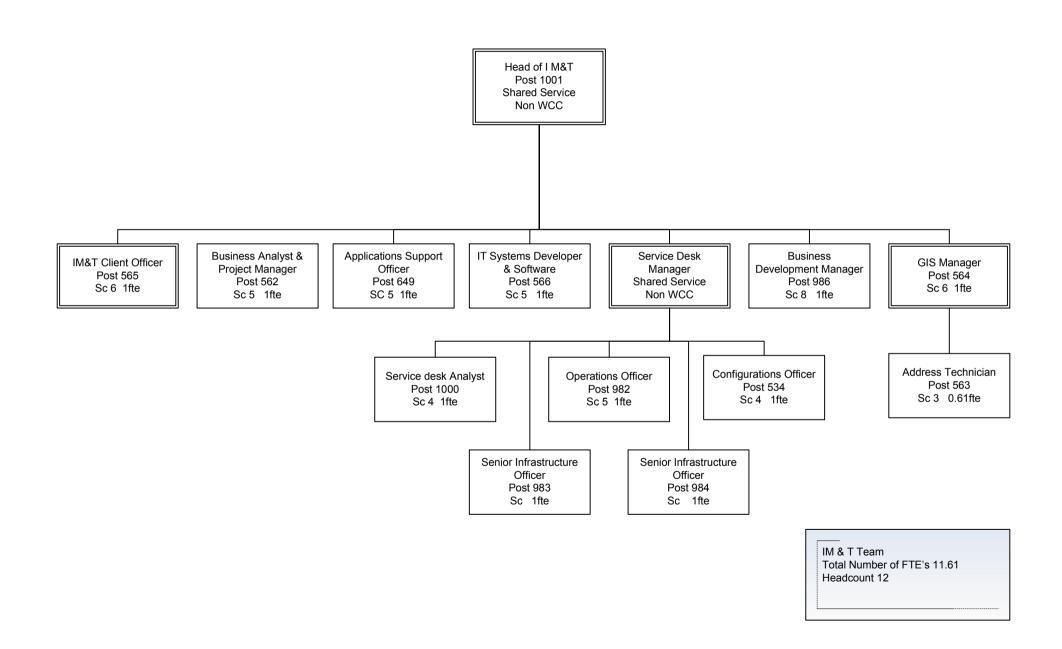
Housing Services Team Total Number of FTE's 104.30 Total Number of temporary FTE's 5.54 Headcount 109

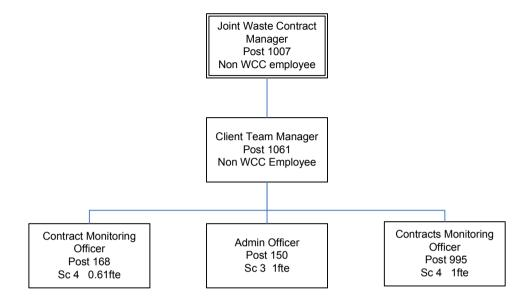


Apprentice Temporary to 31/8/13 Post 1122 Sc 1fte Apprentice Temporary to 31/8/13 Post 1132 Sc 3 1fte Property Surveyor Temporary to 30/6/13 Posts 1188 Sc 5 1fte

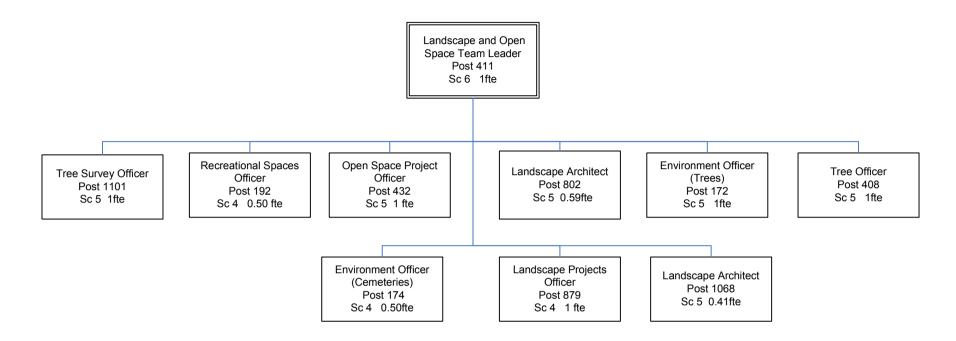




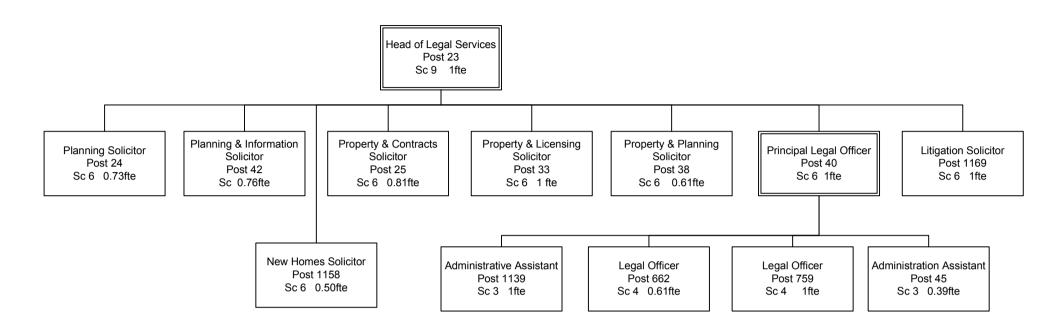




Joint Waste Contract Team Total Number of FTE's 2.61 Vacant or unfilled FTE 0.61 Headcount 2

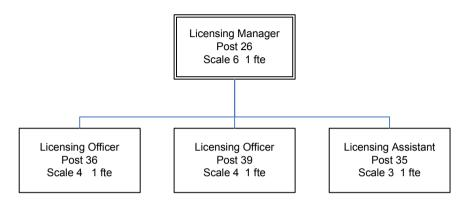


Landscape and Open Spaces Total Number of fte's 8.00 Headcount 10

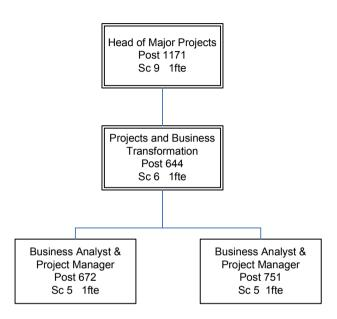


Trainee Solicitor
Temporary to 1/06/13
Post 1018
Sc 4 1fte

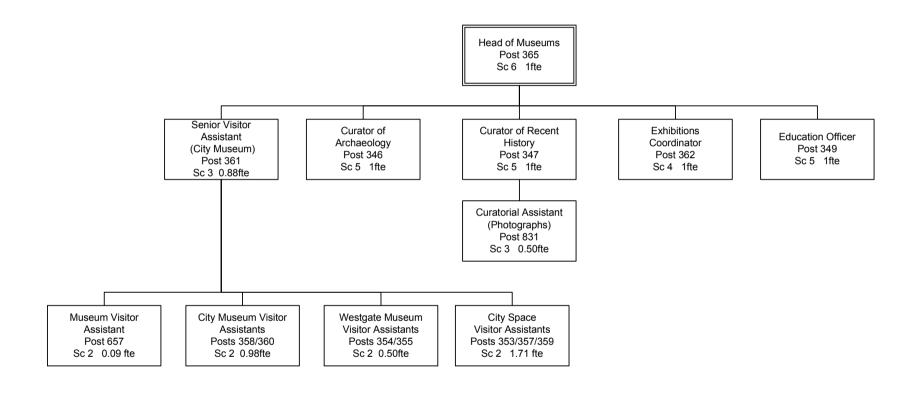
Solicitor Temporary to 1/06/13 Post 1141 Sc 6 1fte Legal Services Team Total Number of FTE's 10.41 Total Number of temporary FTE's 2.00 Vacant or unfilled FTE 3.64 Current Headcount 11 41



Licensing Team
Total Number of FTE's 4.00
Current Headcount 4

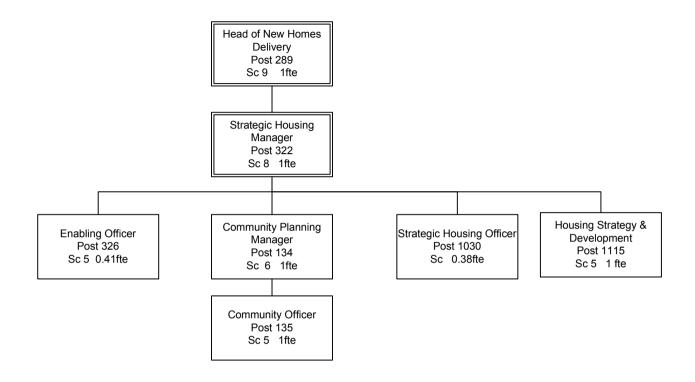


Major Projects
Total Number of FTE's 4.00
Current Headcount 4



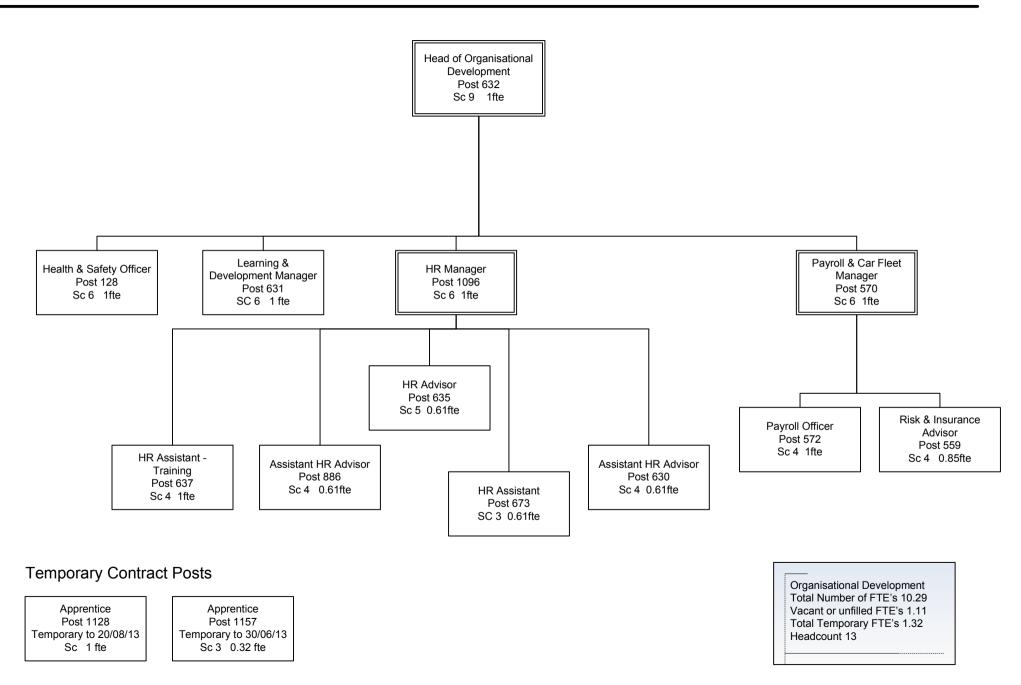
Finds Liaison Officer Temporary to 31/03/15 Post 397 Sc 4 1fte Museum Visitor
Assistant
Temporary to 8/8/13
Post 1195
Sc 2 0.57fte

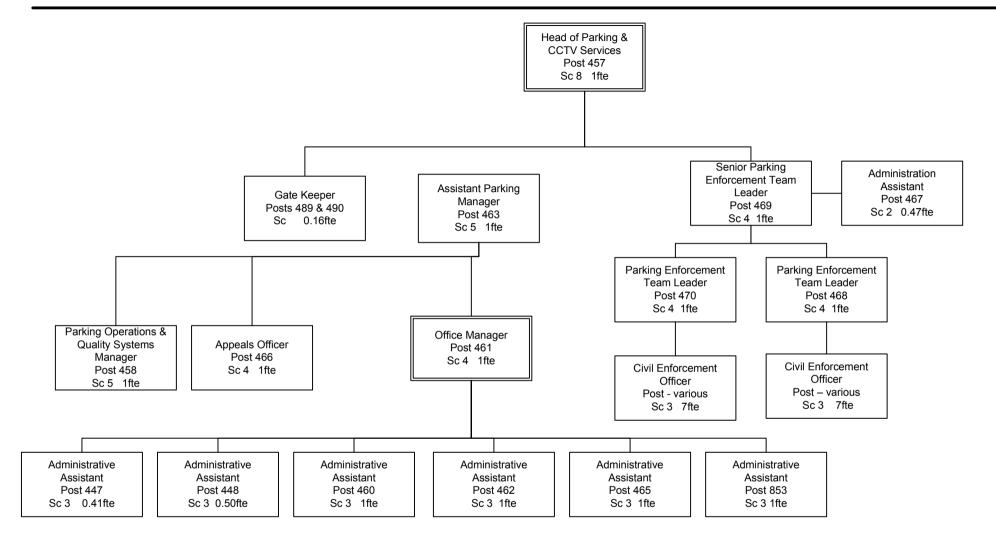
Museums Total Number of FTE's 9.65 Total Number of temporary FTE's 1.57 Vacant and unfilled FTE 0.77 Headcount 15



# **Temporary Posts**

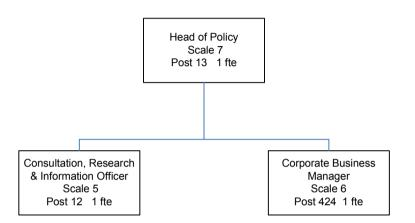
Project Manager Post 1179 Temporary to 30/4/15 Sc 6 1 fte New Homes Delivery Team Total Number of FTE's 6.78 Vacant or Unfilled FTE 1.00 Total Number of Temporary FTE's 1 Headcount 7



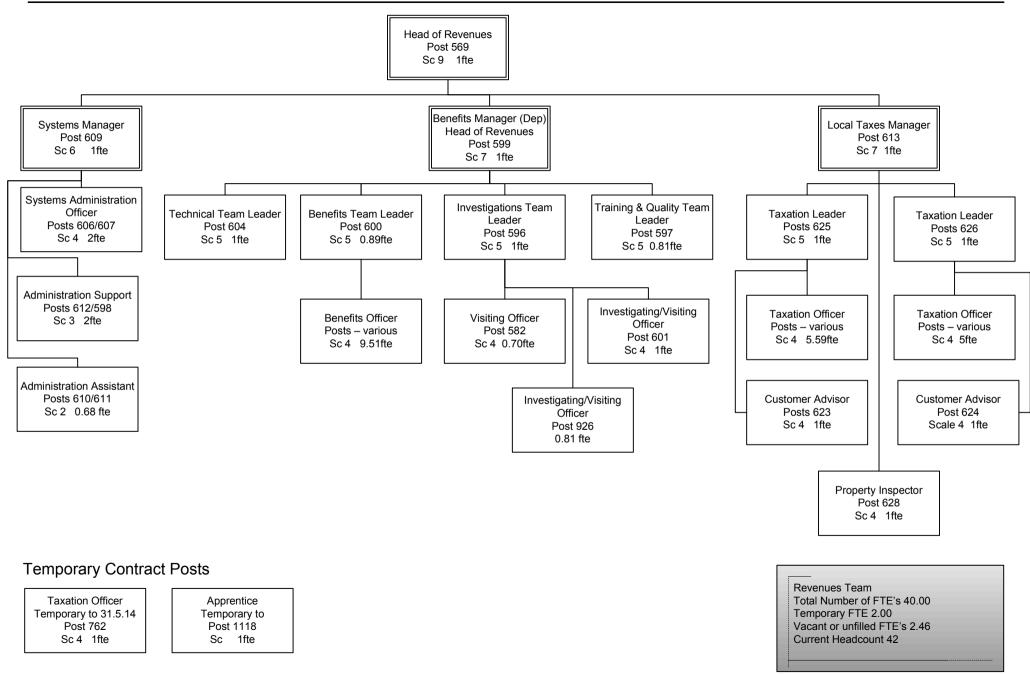


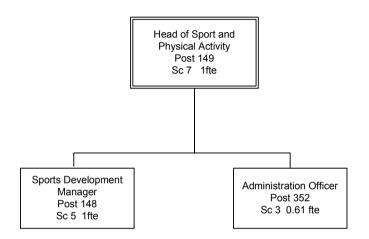
46

Parking & CCTV
Total Number of FTE's 26.54
Vacant or unfilled FTE 1.91
Current Headcount 29



National Graduate Management Trainee Scale 4 Post 1138 1 fte National Graduate Management Trainee Scale 4 Post 1 fte Policy Team
Total Number of FTE's 3.00
Total Number of temporary FTE's 2.00
Vacant or unfilled FTE 0.19
Current Headcount 5

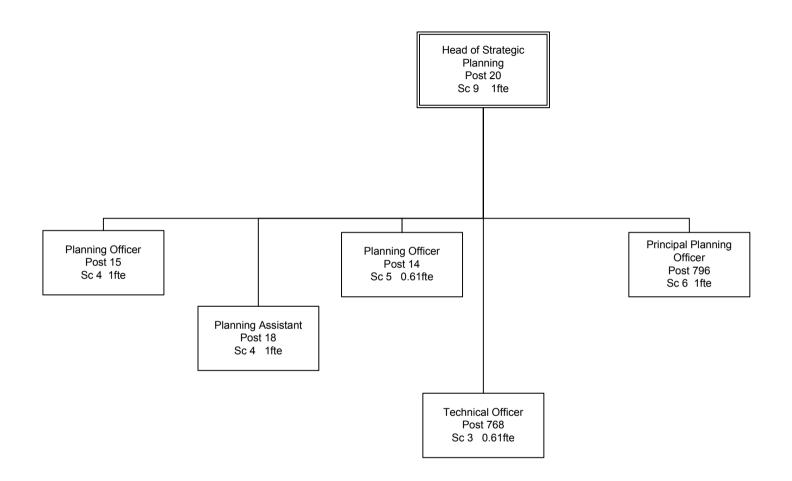




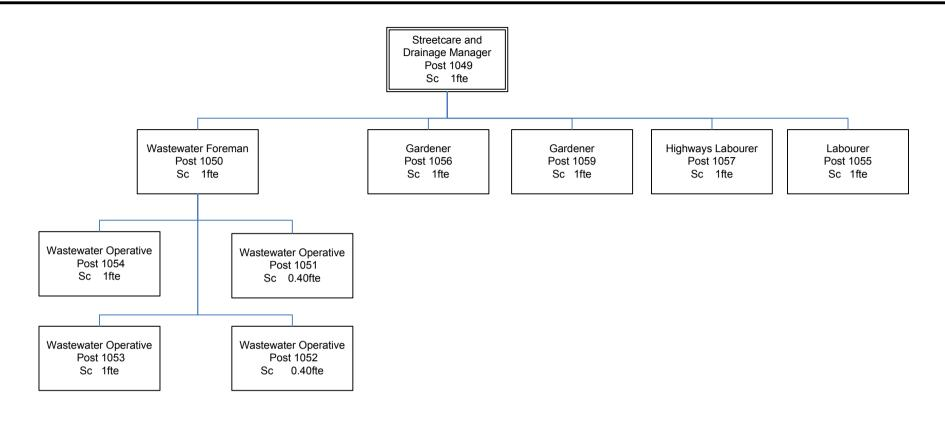
Active Lifestyles Officer Temporary to 30/06/15 Post 843 Sc 4 1fte

Multi Sport Activator Temporary to 31/12/13 Post 1114 Sc 3 0.57fte

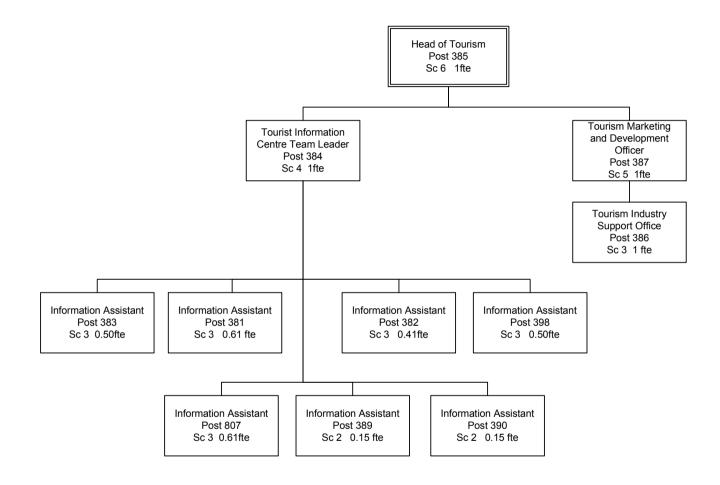
Sports and Physical Activity Team Total Number of FTE's 2.61 Total Number of temporary FTE's 1.57 Headcount 5



Strategic Planning Team
Total Number of FTE's 5.22
Vacant and unfilled FTE's 0.22
Total Headcount 6



Labourer Temporary to 11/11/13 Post 1149 Sc 1fte Streetcare and Drainage Total Number of FTE's 8.8 Unfilled or vacant FTE's 1.62 Total number of temporary FTE's 1.00 Headcount 10



Summer Season Information Assistant Temporary to 30/9/13 Post 1173 Sc 2 0.54fte Summer Season Information Assistant Temporary to 30/9/13 Post 1174 Sc 2 0.54fte Publications Project
Officer
Temporary to 24/9/13
Post 1146
Sc 4 0.61fte

Tourism Support
Officer (Mat Cover)
Temporary to 4/11/13
Post 1150
Sc 3 0.43fte

Tourism Team
Total Number of FTE's 6.92
Total Number of Temporary 2.12 FTE's
Vacant or unfilled FTE 0.76
Headcount 13